


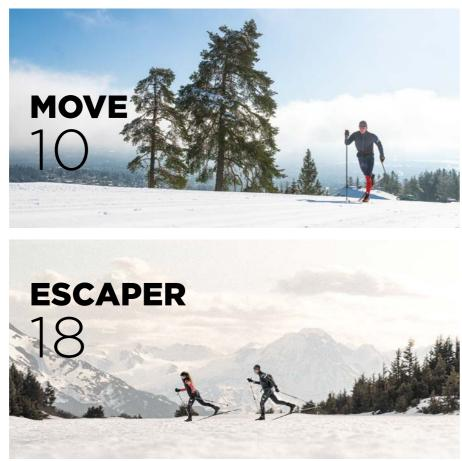
2022-2023 **NORDIC**C A T A L O G

WHAT'S NEW?

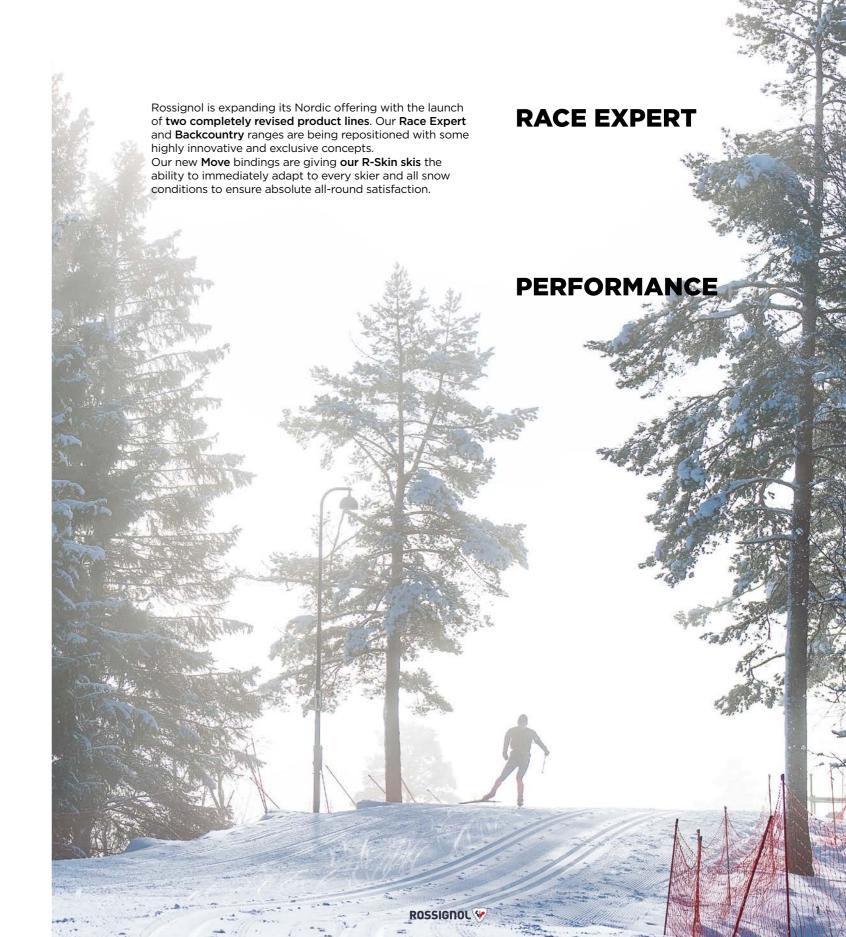
Rossignol's nordic offering continues to evolve and adapt to new market and skier expectations. This offer pushes innovation further and new products are arriving in all categories: nordic skis, boots, bindings or poles.

These new products come together through $\mbox{3}$ new stories:





SKIS



LESS IS MORE

The big new arrival this year is the **X-IUM Premium+** line in the **Race Expert** range.

To boost performance, the Rossignol Research and Development team drew inspiration from the "less is more" approach, reflected in simple elements, pure lines and understated materials in areas such as design and architecture. Rossignol has adopted this trend in its new products.

By eliminating, as far as possible, any aspects that were not absolutely vital to the ski's performance, the R&D team was able to focus on one essential requirement: reducing weight. The X-IUM Premium+ is inspired by the theory that it is possible to achieve more with less.








Streamlining the topsheet of the ski has resulted in a saving of **80 grams per pair**. Performance has been enhanced with a more efficient and easier to handle ski. The lighter weight also improves the ski's acceleration and reduces energy wastage. Breaking away from market habits, **the X-IUM Premium+** will meet the expectations of competitors and skiers looking for high performance and technical excellence.







X-IUM SKATING PREMIUM + S1

DUI CUOA	X-IUM SKATING	
WEIGHT	500 g / 188	
SIZES	173-178-183-188-193	
SIDECUT	40/44/43/43	
BASE	K 9000 NEW COLD	
EDGE	POWER EDGE	
CONSTRUCTION	CARBON - NOMEX - OKOUMÉ	

RHLCU04	X-IUM SKATING PREMIUM + S1
RHLCU01	X-IUM SKATING PREMIUM + S1 (STIFF)

1ST BINDING CHOICE

RJH1004	RACE PRO SKATE PREMIUM +
PND BINDING CHOICE	

RJJ1000 RACE PRO SKATE



X-IUM SKATING PREMIUM + S2

CONSTRUCTION	CARBON - NOMEX - OKOUMÉ
EDGE	POWER EDGE
BASE	K 7000 NEW UNIVERSAL
SIDECUT	40/44/43/43
SIZES	173-178-183-188-193
WEIGHT	540 g / 188
RHLCU02	X-IUM SKATING PREMIUM + S2
RHLCU06	X-IUM SKATING PREMIUM + S2 (STIFF)
RHLCU07	X-IUM SKATING

31 BINDING CHOICE		
RJH1004	RACE PRO SKATE PREMIUM +	
2 ND BINDING CHO	DICE	
RJJ1000	RACE PRO SKATE	

X-IUM SKATING PREMIUM + S3

CONSTRUCTION	CARBON - NOMEX - OKOUMÉ
EDGE	POWER EDGE
BASE	K 9002 RED NEW WET
SIDECUT	40/44/43/43
SIZES	173-178-183-188-193
WEIGHT	500 g / 188
RHLCU03	X-IUM SKATING PREMIUM + S3
RHLCU08	X-IUM SKATING PREMIUM S3 + (STIFF)

ST BINDING CHOICE		
RJH1004	RACE PRO SKATE PREMIUM +	
IND BINDING CHOICE		
RJJ1000	RACE PRO SKATE	



X-IUM SKATING WCS S2

CONSTRUCTIO	N	CARBON - NOMEX OKOUME
BASE	K	7000 UNIVERSAL 2.0
SIDECUT		40/44/43/43
SIZES		167-173-180-186-192
WEIGHT		550 g / 186

RHLCL01	X-IUM SKATING WCS S2
RHLCL02	X-IUM SKATING WCS S2 (SOFT)

RJJ1000 RACE PRO SKATE	RJJ1000	RACE PRO SKATE

X-IUM SKATING

CONSTRUCTION	CARBON - NOMEX - OKOUMÉ
BASE	K7000 - UNIVERSAL
SIDECUT	40/44/43/43
SIZES	173-180-186-192
WEIGHT	560 g / 186

MEDIUM

173 | 45-60

186 | 65-85

RHLCQ02	X-IUM SKATING
RHLCQ03	X-IUM SKATING (STIFF)

1ST BINDING CHO	DICE
RJJ1000	RACE PRO SKATE
2 ND BINDING CH	DICE
RJJ1002	RACE SKATE

SKIS

RACE EXPERT CLASSIC



CONSTRUC	TION GLASS - NOMEX - OKOUMÉ
EDGE	3 EDGE ENERGY SENSOR
BASE	K 7000-NEW UNIVERSAL
SIDECUT	40/44/44/44
SIZES	190-197-202-207
WEIGHT	495 g / 197
RHLCS01	X-IUM CLASSIC PREMIUM + C1

1ST BINDING CHOICE

PREMIUM + C1

RJH1005	RACE PRO CLASSIC PREMIUM +
2 ND BINDING CH	OICE

RJJ1001 RACE PRO CLASSIC RJJ1001

X-IUM CLASSIC PREMIUM + C2

RHLCS02	X-IUM CLASSIC PREMIUM + C2
WEIGHT	495 g / 197
SIZES	190-197-202-207
SIDECUT	40/44/44/44
BASE	K 7000-NEW UNIVERSAL
EDGE	3 EDGE ENERGY SENSOR
CONSTRUCT	ION GLASS NOMEX - OKOUME

X-IUM CLASSIC PREMIUM C2 + (STIFF) RHLCS08

X-IUM CLASSIC RHLCS09 PREMIUM C2 + (SOFT)

1ST BINDING CHOICE

RACE PRO CLASSIC PREMIUM + RJH1005 2ND BINDING CHOICE

RACE PRO CLASSIC

1ST BINDING CHOICE

RHLCS03

RJH1005 2ND BINDING CHOICE RJJ1001 RACE PRO CLASSIC

190 45-60

197 | 50-70

202 60-80

207 75-95+

NOMEX - OKOUMÉ

K 9002 RED NEW

40/44/44/44

495 g / 197

190-197-202-207

3 EDGE ENERGY SENSOR

X-IUM CLASSIC PREMIUM + C3

X-IUM CLASSIC

PREMIUM + C3

CONSTRUCTION

EDGE

BASE

SIDECUT

WEIGHT

SIZES



RJJ1001 RACE PRO CLASSIC 2ND BINDING CHOICE

1ST BINDING CHOICE

SIDECUT


SIZES

WEIGHT

RJJ1003 RACE CLASSIC







CLASSIC

Featuring a new design and reflecting the "less is more"

approach, the new X-IUM Premium+ models take performance

to a new level. Available in several camber hardnesses for each

version, this **extremely lightweight** range will allow everyone to find the ideal ski for their technique and physique.

once ichoi

44 //

550 g / 198

186-191-198-203-208

X-IUM CLASSIC

R-SKIN

The R-Skin range makes Classic skiing accessible to everyone with great ease and comfort. Whether you're an expert looking for performance and thrills or simply trying to get away from it all or relax, the **R-Skin** range meets the expectations of all types of skiers. This ready-to-ski concept, suitable for modern life, adds a new dimension to the discipline and offers all the thrills of gliding. The **R-Skin** series benefited this year from the arrival of two new bindings, Move Switch and Move Race, that can be moved to different positions on the ski to increase grip or glide without having to take your skis off. Convenient, time saving and efficient!

FOR ALL TYPES OF SKIERS

EXPERTS

Looking for precision, performance and efficient gliding, as well as technical products because they like challenges.

EXPERIENCED

Share the values of well-being and outdoor sports and look for accessible products. Value the effort without the complexity of technical products.

BEGINNERS

Are attracted by outdoor activities. A product with easy access that will appeal to them.



X-IUM PREMIUM + R-SKIN

CONSTRUCTION	CARBON - NOMEX - OKOUMÉ
EDGE	3 EDGE ENERGY SENSOR
BASE	K7000 / SKIN RACE EXPERT
SIDECUT	40/44/44/44
SIZES	190-197-202-207
WEIGHT	495 g / 197

X-IUM R-SKIN

CONSTRUCTION	CARBON - NOMEX - OKOUMÉ
BASE	K7000 / SKIN RACE EXPERT
SIDECUT	44 //
SIZES	186-191-198-203-208
WEIGHT	550 g / 198

RHLCS05 X-IUM PREMIUM + R-SKIN

RHLCV01	X-IUM R-SKIN
RHLCP05	X-IUM R-SKIN

1ST BINDING CHOICE

RJJ1001 RACE PRO CLASSIC

RJL1006

2ND BINDING CHOICE MOVE RACE 1ST BINDING CHOICE

RJJ1001 RACE PRO CLASSIC

2ND BINDING CHOICE RJL1006 MOVE RACE

R-SKIN **RACE**

These skis are aimed at athletes looking for performance combined with ease of use of the skin.



R-SKIN DELTA COMP

CONSTRUC	CARDBOARD
	HONEYCOMB/POPLAR
BASE	K7000 - SKIN RACE
SIDECUT	44 //
SIZES	176-186-191-198-203-208
WEIGHT	570 g / 198

RHKCV01	R-SKIN DELTA COMP
RHKCP01	R-SKIN STIFF DELTA COMP

1 ST BINDING CHO	ICE
RJK1000	RACE CLASSIC
2 ND BINDING CHC	DICE
P II 1007	MOVE SWITCH

RHLCT02	R-SKIN ULTRA
WEIGHT	690 g / 196
SIZES	181-186-191-196-201
SIDECUT	48/44/46
BASE	K7000 - SKIN SPORT
CONSTRUCTION	GLASS HONEYCOMB LDC PREMIUM

RHLCT01	R-SKIN STIFF ULTRA
1 ST BINDING CHO	ICE
RJJ1003	RACE CLASSIC
2 ND BINDING CHO	DICE
RJL1007	MOVE SWITCH

CONSTRUCTION	GLASS - CARBOARD
BASE	K7000 - SKIN RACE
SIDECUT	44 //
SIZES	184-189-196-201-206
WEIGHT	630 g / 196

RHLCX01	R-SKIN DELTA SPORT
RHLCW05	R-SKIN STIFF DELTA SPORT

1ST BINDING CHO	ICE		
RJJ1003	RJJ1003 RACE CLASSIC		
2 ND BINDING CHC	DICE		
RJL1007	MOVE SWITCH		

R-SKIN **TOUR**

NORDIC

20**22/2023**

Accessibility and ease are the keywords for this line which strives to make your ski trips as successful as possible.



EVO XC 55 R-SKIN GLASS CONSTRUCTION

		LDC COR
BA	SE	K6000 - SKII SPOR
SID	ECUT	55/48/5
SIZ	ES	165-175-185-19
WE	IGHT	700 g / 18

EVO XC 60 R-SKIN

CONSTRUCTION	GLASS LDC CORE
BASE	K6000 - SKIN SPORT
SIDECUT	60/50/55
SIZES	165-175-185-195
WEIGHT	830 g / 185

EVO XC 65 R-SKIN

CONSTRUCTION	GLASS LDC CORE
BASE	K6000 - SKIN SPORT
SIDECUT	65/53/60
SIZES	165-175-185-195
WEIGHT	850 g / 185

R-SKIN ESCAPE

CONSTRUCTION	GLASS - LIGHT WOOD CORE
BASE	K5000 - SKIN SPORT
SIDECUT	51/47/49
SIZES	176-186-191-196 201-206
WEIGHT	820 g / 196

RHKWC06 EVO XC 55 R-SKIN

1ST BINDING CHOICE RJG1006 TOUR STEP IN RHKWC08 EVO XC 60 R-SKIN

1ST BINDING CHOICE RJJ1004 CONTROL STEP IN RHJWC02 EVO XC 65 R-SKIN

1ST BINDING CHOICE RJJ1004 CONTROL STEP IN

RHKWC01 R-SKIN ESCAPE

1ST BINDING CHOICE RJJ1004 CONTROL STEP IN

PERFORMANCE **SKATING**

This range is intended for all committed skiers in search
It holds all the keys to success to help you achieve your of performance and new personal bests, who take a sports-focused approach to skating.

goals: easy skating, lightness and control.



DELTA COURSE SKATING

RHKWF01	DELTA COURSE SKATING	RI
WEIGHT	570 g / 186	WE
SIDECUT	40/44/43/43	SID
SIZES	173-180-186-192	SIZ
BASE	K7000-UNIVERSAL	BAS
EDGE	EXTENDED EDGE	EDO
CONSTRUCTIO	N GLASS - HONEYCOMB - POPLAR - LDC +	COI

1ST BINDING CHOICE RJJ1000 RACE PRO SKATE 2ND BINDING CHOICE RJJ1005

DELTA COMP SKATING

CONSTRUCTION	. 02,100
	HONEYCOMB -
	POPLAR
EDGE	EXTENDED EDGE
BASE	K7000-UNIVERSAL
SIZES	173-180-186-192
SIDECUT	40/44/43/43
WEIGHT	630 g / 180
RHKCQ01	DELTA COMP SKATING

BINDING CHOICE		
RJJ1005	RACE SKATE	
		•

DELTA SPORT SKATING

CARDBOARD HONEYCOMB - POPLAR BASE K7000-UNIVERSAL SIZES 173-180-186-192 SIDECUT 40/44/43/43	RJJ1005	RACE SKATE
CONSTRUCTION CARDBOARD HONEYCOMB - POPLAR BASE K7000-UNIVERSAL SIZES 173-180-186-192 SIDECUT 40/44/43/43 WEIGHT 640 g / 186	1ST BINDING CHOIC	CE
CONSTRUCTION CARDBOARD HONEYCOMB - POPLAR BASE K7000-UNIVERSAL SIZES 173-180-186-192 SIDECUT 40/44/43/43	RHKCQ02	DELTA SPORT SKATING
CONSTRUCTION CARDBOARD HONEYCOMB - POPLAR BASE K7000-UNIVERSAL SIZES 173-180-186-192	WEIGHT	640 g / 186
CONSTRUCTION CARDBOARD HONEYCOMB - POPLAR BASE K7000-UNIVERSAL	SIDECUT	40/44/43/43
CONSTRUCTION CARDBOARD HONEYCOMB - POPLAR	SIZES	173-180-186-192
CONSTRUCTION CARDBOARD HONEYCOMB -	BASE	K7000-UNIVERSAL
	CONSTRUCTION	CARDBOARD HONEYCOMB -

PERFORMANCE **CLASSIC**


Speed, grip and power, these products have got what it takes to delight true Classic enthusiasts.



DELTA SPORT CLASSIC

RHKCW09	DELTA SPORT CLASSIC
WEIGHT	630 g / 196
SIDECUT	44//
SIZES	184-189-196-201-206
BASE	K7000-UNIVERSAL
CONSTRUCTION	GLASS - CARDBOARD HONEYCOMB- POPLAR

1ST BINDING CHOICE RJK1000 RACE CLASSIC





X-TOUR

The X-TOUR range has been designed for pleasureseeking Nordic skiers who favour a more leisurely and relaxed approach to their sport.

The skis combine reliability with ease of use. The sidecuts and structures have been designed to provide all the stability enthusiasts are looking for.

NORDIC

20**22/2023**



X-TOUR ESCAPE POSITRACK

CONSTRUCTION	GLASS LIGHT WOOD CORE	CONSTRUCTIO
BASE	K5000	BASE
SIZES	176-186-191-196-201-206	SIZES
SIDECUT	51/47/49	SIDECUT
WEIGHT	820 g / 196	WEIGHT

RHKWC09	X-TOUR ESCAPE POSITRACK

1ST BINDING CHOICE			
RJJ1004	CONTROL STEP IN		
2 ND BINDING CHO	ICE		
RJG1006	TOUR STEP IN		

CONSTRUCTION	GLASS LIGHT WOOD CORE
BASE	K5000
SIZES	176-186-191-196-201-206
SIDECUT	51/47/49
WEIGHT	820 g / 196

RHKWC02 X-TOUR VENTURE WAXLESS

1ST BINDING CHOICE RJG1006 **TOUR STEP IN**

This **EVO** range has been completely designed and developed to allow even easier skiing accompanied by excellent reliability. Shorter and easier to handle than traditional skis, with sidecuts, an innovative camber

and a Rocker effect, that's the all-terrain Nordic range. The emphasis is on pleasure, with both ease of use and accessibility.



EVO XT 55 IFP POSITRACK

CONSTRUCTION	GLASS LDC CORE
BASE	POSITRACK
SIDECUT	55/48/52
SIZES	165-175-185-195
WEIGHT	700 g / 185

GLASS LDC CORE CONSTRUCTION POSITRACK BASE 60/50/55 SIDECUT SIZES 165-175-185-195

			_
GLASS LDC CORE	CONSTRU	CTION GLASS LDC CORE	- ('(
POSITRACK	EDGE	PARTIAL METAI	. EI
60/50/55	BASE	POSITRACI	(В
60/30/33	SIDECUT	65/53/60) SI
5-175-185-195	SIZES	165-175-185-195-20	5 SI
830 g / 185	WEIGHT	840 g /18	5 W

EVO	ОΤ	65
POSI	TR	ACK

CONSTRUCTIO	ON GLASS
EDGE	PARTIAL METAL
BASE	POSITRACE
SIDECUT	65/53/60
SIZES	165-175-185-195
WEIGHT	840 g /185

RHKWC11	EVO XT 55 IFP POSITRACK	RHKWC10	EVO XT 60 POSITRACK	RHLZC01	EVO OT 60 IFP POSITRACK

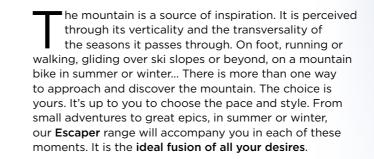
1ST BINDING CHOICE		•	1 ST BINDING CHOICE		
RJG1006	TOUR STEP IN		RJJ1004	CONTROL STEP IN	

WEIGHT

EVO OT 65 POSITRACK RHLZD01 RHLZD03

1ST BINDING CHOICE RJJ1004 CONTROL STEP IN RJJ1004 CONTROL STEP IN

1ST BINDING CHOICE







CALLING ALL OUT






A natural extension of Nordic skiing, **Backcountry** skiing is a complementary and transversal discipline to all outdoor sports (mountain biking, trail running, hiking, ski touring, etc.). With a strong environmental approach encouraging adventure and discovery of nature, it meets increasingly on-trend values with an emphasis on the concepts of effort, escape and adventure.



BACKCOUNTRY

Backcountry skiing is at the very heart of Rossignol's identity and this year the company has decided to draw inspiration from its Escaper philosophy, focusing more on ski touring, to develop its range.





NORDIC

20**22/2023**

XP 120 POSITRACK

CONST	RUCTION	GLASS LDC CORE
EDGE		STEEL EDGE
BASE		POSITRACK
SIZES		160-170-180
SIDECU	JT	120/90/110
WEIGH	łT	1600 g / 180

RJL1004	X-PLORE
1ST BINDING CHOICE	

XP 120 POSITRACK

RHLZH01



XP 100 POSITRACK

CONSTRUCTION

EDGE

BASE

SIZES

SIDECUT

WEIGHT

RHLZE01


RJD1014

1ST BINDING CHOICE

GLASS LDC CORE
STEEL EDGE
POSITRACK
160-170-180-190
110/78/95
1300 g / 180

RHLZF01 XP 100 POSITRACK

RJD1016	BC MAGNUM
2 ND BINDING CHOICE	
RJL1004	X-PLORE
131 BINDING CHOICE	





CONSTRUCTION

EDGE

BASE SIZES

SIDECUT

WEIGHT

RHLZD02

RJD1014

1ST BINDING CHOICE

STEEL EDGE

POSITRACK

65/53/60

920 g / 185

165-175-185-195

BC 65 POSITRACK

BC AUTO

GLASS LDC CORE

STEEL EDGE

POSITRACK

990 g / 186

BC 80 POSITRACK

BC AUTO

166-176-186-196 80/60/70

JUNIOR

JUNIOR RACE

This very comprehensive range is inspired directly by the highest level adult models.

To allow junior skiers to devote at least the same passion to their sport as the champions they so admire.



X-IUM SKATING WCS IIINIOD

RHLCQ04

20

1ST BINDING CHOICE

RJL1002 RACE JR SKATE

WC3 JUNIOR	•
CONSTRUCTION	GLASS HYBRID CORE
EDGE	EXTENDED EDGE
BASE	K7000
SIZES	143-153-163-173
SIDECUT	42/44/44/44
WEIGHT	500 g / 153



1ST BINDING CHOICE RJL1002 RACE JR SKATE

MEDIUM

Sizes Weight

156 25-35

166 | 30-40

176 35-45

X-IUM CLASSIC

WCS JUNIOR

CONSTRUCTION

EDGE

BASE

SIZES

SIDECUT

WEIGHT



BASE



RHLWF03 DELTA CLASSIC JUNIOR

RJL1002 RACE JR SKATE

1ST BINDING CHOICE

JUNIOR TOURING

NORDIC

20**22/2023**



EVO ACTION JR XT VENTURE JR

CONSTR		GLASS OD - AIR	CONSTRUCTION
BASE	EX	TRUDED	BASE
SIZES	90-100-110-120 LO	RT SIZE: 0-130-140 NG SIZE: 0-160-170	SIZES SIDECUT WEIGHT
SIDECUT		51/47/49	
WEIGHT	50	0 g / 170	
RHIWC	09 XT VENTURE		

RJG1009 STEP IN JR

RHIWC10 XT VENTURE JR WAXLESS (LONG SIZES) RHJWC10 EVO ACTION JR 1ST BINDING CHOICE 1ST BINDING CHOICE

RJG1009 STEP IN JR

R-SKIN



DELTA COMP R-SKIN R-SKIN JUNIOR SPEED

GLASS HONEYCOMB	CONSTRU	JCTION	GLASS LDC CORE
EXTENDED FDGE	BASE		
EDGE	SIZES	136-146	-156-166-176
K7000	CIDECLIE		44//
56-166-176-186	SIDECUT		44//
30 100 170 100	WEIGHT		530 g / 156
40/44/44/44			
500 g / 156			

RHLWF02 DELTA COMP R-SKIN JUNIOR 1ST BINDING CHOICE

RJL1003 RACE JR CLASSIC

CONSTRUCTION GLASS WOOD - AIR BASE K3001 SHORT SIZE : 110-120-130-140 SIZES LONG SIZE: 150-160 SIDECUT 51/47/49 WEIGHT 500 g / 168 R-SKIN SPEED (SHORT SIZES) RHIWC02

SHORT SIZE

140 26-41

150 41-46

RHIWC03 1ST BINDING CHOICE

RJG1009 STEP IN JR

GLASS

K7000

HYBRID CORE

156-166-176-186

40/44/44/44

500 g / 156

EXTENDED EDGE

RJL1003 RACE JR CLASSIC

R-SKIN RACE

HONE

156-166-

R-SKIN RACE JUNIOR

JUNIOR

EDGE

SIZES

SIDECUT

WEIGHT

RHLCP02

1ST BINDING CHOICE

CONSTRUCTION

GLASS

WOOD

K3000

110-130-150

54/48/52

440 g / 150

Turnamic bindings have become essential on the market as the benefits to consumers and distributors are numerous and well known: ease and speed of assembly systemics. requirements of the slope profile, stability, control, behavior.



TURN LOCK

The ergonomic design of the lever with secure-grip soft components enables intuitive handling when stepping in and out of the binding. Haptic and acoustic response when opening and closing. Protected against unwanted opening.



STEP IN

The step-in latches the boot in the binding without having to touch the lever. The closing click ensures that the binding is properly closed.





HEEL PRE-ADJUST

Adjustable heel section where the boot size is preselected using snap hooks on the heel rails. The heel is automatically positioned with it when the position is adjusted so no separate adjustments are necessary later.



LOW PROFILE

The minimalistic design height ensures a low stand position and maximum stability as a result. This means a more stable gliding phase and a direct feel or the snow at the same time.





FLEXOR SKATING

With flex grade 11.0 and progressive power flow. Pre-load technology ensures the best ski control from the beginning of the motion. 40° working angle (amplitude), tool-free changeover, secure fit inside binding housing and low-wear material are what make this highperformance absorber stand



TORSION PROOF BODY

The geometric design of the binding body delivers excellent torsional rigidity for direct and effective power transfer.





FLEXOR CLASSIC

With flex grade 5.0 and slightly progressive power flow. Pre-load technology ensures the best ski control from the beginning of the motion. 45° working angle (amplitude), tool-free changeover, secure fit inside binding housing and low-wear material are what make this high-performance absorber stand out.

It provides an extra level of safety for

racers who start in a line and need to be

sure there is no risk of unexpected pre-

releasing, even in the event of crushing

at a mass start or a long-distance start.

SAFE LOCK



DOUBLE LOCK SLIDER/CLIP LOCK

Double locking clip for easy and safe fixation and adjustment of the binding on the IFP (Integrated Fixation Plate). The step-in mechanism makes it extremely easy to



step into the binding. You can hear the "click" when the binding is closed properly.



FLOWFLEX

The two part-plate and click-in setting with two closely arranged pins not only guarantees double



the safety but also that the binding is fixed on one point. The rest of the binding housing has a floating bearing design along the entire length which has no negative effect on ski performance.





SNS® SOLES & BINDINGS

NNN* is a registered trademark of ROTTEFELLA AS NORWAY.

Prolink* and SNS* are registered trademarks of SALOMON.



BINDINGS

The bindings offer is consolidating

to the complete Turnamic offer, Rossignol is coming with a new Back Country binding, the Xplore, which is revolutionizing Back Country practice. This binding offers extraordinary

possibilities of skiablity and ease.

and diversifying this year. In addition

RACE **SKATING**





PREMIUM + SKATE

INTERFACE	IFP
MECHANISM	MANUAL
PLATFORM	57 MM
SIZES	35 - 52
WEIGHT	200 g (222 g)/PAIR

Race Premium binding with IFP, manual operation, double lock slider.

RJL1000 RACE PRO SKATE PREMIUM +



RACE PRO SKATE

INTERFACE	IFP
MECHANISM	MANUAL
PLATFORM	57 MM
SIZES	35 - 52
WEIGHT	220 g/PAIR

Top race binding with IFP, manual operation, double lock slider.

RJJ1000 RACE PRO SKATE



RACE SKATE IFP

INTERFACE	IFF
MECHANISM	MANUAL
PLATFORM	59 MM
SIZES	35 - 52
WEIGHT	250 g/PAIF

Performance binding, Step-in function, lock slider.

RJJ1002	RACE SKATE IFP - BLACK
RJJ1005	RACE SKATE IFP - BLACK & RED

RACE **MOVE**

The MOVE concept is a binding that makes it possible, at any time and at lightning speed, without even taking your skis off, to adjust your position on the skis to increase grip or glide depending on the snow conditions, level of fatigue or the terrain. The binding is available in two models: Move Race and Move Switch.





MOVE SWITCH CL

constraints.

INTERFACE	IFF
MECHANISM	MANUAL
PLATFORM	55 MM
SIZES	35 - 52
WEIGHT	256 g/PAIR

RJL1007 MOVE SWITCH CL

With a four-position system, the Move
Switch binding is designed for all skiers

eager to practise classic skiing without

MOVE RACE CL

INTERFACE	IFP
MECHANISM	MANUAL
PLATFORM	55 MM
SIZES	35 - 52
WEIGHT	262 g/PAIR

RJL1006 MOVE RACE CL

The **Move Race** binding offers a choice of two positions and is aimed at skiers who place greater emphasis on **performance and gliding**.

RACE CLASSIC



PREMIUM + CLASSIC

INTERFACE	IFP
MECHANISM	MANUAL
PLATFORM	57 MM
SIZES	35 - 52
WEIGHT	200 g/PAIR

Race Premium binding with IFP, manual operation, double lock slider.

RJL1001 PREMIUM + CLASSIC



RACE PRO CLASSIC

INTERFACE	IFP
MECHANISM	MANUAL
PLATFORM	57 MM
SIZES	35 - 52
WEIGHT	220 α/ΡΔΙΡ

Top race binding with IFP, manual operation, double lock slider.

RJJ1001 RACE PRO CLASSIC



RACE CLASSIC

INTERFACE	IFP
MECHANISM	MANUAL
PLATFORM	59 MM
SIZES	35 - 52
WEIGHT	250 g/PAIR

Performance binding, Step-in function, lock slider.

RJJ1003	RACE CLASSIC - BLACK	
RJK1000	RACE CLASSIC - BLACK & RED	

TOURING





INTERFACE		IFF
MECHANISM		STEP-IN
PLATFORM		59 MM
SIZES		35 - 52
WEIGHT		242 g/PAIR
	 ٠	

Sport / Touring binding, Step-in function, pole release function, Lock slider

RJJ1004 CONTROL STEP IN



TOUR STEP IN

INTERFACE	IFP
MECHANISM	STEP-IN
PLATFORM	59 MM
SIZES	35 - 52
WEIGHT	236 g/PAIR

Entry level offer without prints, stickers, Step-in, Polo open, Clip lock

RJG1006 TOUR STEP IN

BACKCOUNTRY



RJL1004 X-PLORE	
WEIGHT	340 g/PAI
SIZES	35-5
MECHANISM	STEP-I



BC AUTO

RJD1014	BC AUTO	
WEIGHT		455 g/PAIR
SIZES		35 - 52
PLATFORM		57,9 MM
MECHANISM		STEP-IN
INTERFACE		SCREW



BC MANUAL

015	BC MANUAL	
		465 g/PAIR
		35 - 52
RM		57,9 MM
IISM		MANUAL
CE		SCREW
	IISM RM	IISM RRM



BC MAGNUM

RJD1016	BC MAGNUM	
WEIGHT		518 g/PAIR
SIZES		35 - 52
PLATFORM		68 MM
MECHANISM		STEP-IN
INTERFACE		SCREW



JUNIOR



RACE JR SKATE

INTERFACE	IFP
MECHANISM	MANUAL
PLATFORM	57 MM
SIZES	33 - 40
WEIGHT	222 g/PAIR

Manual race binding, Lock slider

RJL1002	RACE JR SKATE



RACE JR CLASSIC

INTERFACE	IFP
MECHANISM	MANUAL
PLATFORM	57 MM
SIZES	33 - 40
WEIGHT	222 g/PAIR

Manual race binding, Lock slider

1	
RJL1001	RACE JR CLASSIC



TOUR STEP-IN JR

INTERFACE	IFP
MECHANISM	STEP-IN
PLATFORM	45 MM
SIZES	25 - 40
WEIGHT	220 g/PAIR

Jr + kids binding, one piece housing, step-in function, clip lock

RJG1009	TOUR STEP-IN JR

ROLLER SKIS





ROLLER SKATE

INTERFACE	SCREW
MECHANISM	MANUAL
PLATFORM	57 MM
SIZES	35 - 52
WEIGHT	220 g/PAIR

Skate binding with screws for roller skis

RJG2000 ROLLER SKATE



ROLLER CLASSIC

WEIGHT	220 g/PAIR
SIZES	35 - 52
PLATFORM	57 MM
MECHANISM	MANUAL
INTERFACE	SCREW

Classic binding with screws for roller skis

RJG2001 ROLLER CLASSIC



SCREW MOUNTING PLATE (SMP)

RJG1012 SCREW MOUNTING PLATE (SMP)

BOOTS

The big new arrival in Rossignol's Nordic ski boot range is the new **Race Expert** line. Not forgetting exclusive and innovative concepts for the X-IUM products with a new rigid carbon structure on the World Cup skis and inspired designs across the entire range.

In **Backcountry**, the new **X-plore** base is making its entrance with revised designs across the entire range with the new-look **X-10** and **X-8**, and a very special mention for the **X-10 Classic** and its brand-new **Tech Control Wrap** concept that offers skiers exceptional stability in all snow conditions and terrain.

RACE EXPERT

RACE PERFORMANCE

RACE EXPERT


Nothing has been left to chance in the Race Expert range when it comes to weight, performance or efficiency. The finest materials have been used to raise the level even higher. Perfected with the help of our best racers, these boots allow all World Cup athletes to go one step further.




RACE EXPERT **SKATING**

The X-IUM Premium + Skate boot has been designed for competition and combines performance, precision and efficiency. Its one-piece carbon back stiffeners improve performance with greater torsional rigidity for enhanced foot support. This **ultra-light** boot helps to save energy while optimising ski control.

The Spiral Zipper concept is another feature. The zip spirals around the calf to allow more freedom of movement around the ankle for the skier, with greater



TECHNOLOGIES



BENEFITS FOR THE RACER

- 1 > Torsional rigidity
- 2 > Lightness
- 3 > Waterproofing



The Spiral Zipper concept

The **zip spirals** around the calf to allow more freedom of movement around the ankle for the skier, with greater **freedom** for the foot at the front and back of the boot.



X-IUM CARBON PREMIUM + SKATE

HEEL FULL PREMIUM CARBON CHASSIS FULL PREMIUM CARBON CUFF CUFF LOCKING SPIRAL ZIPPER SOLE CARBON PREMIUM SKATE 95-MEDIUM FIT WEIGHT 990 g /42 SIZES 38 - 46 (1/2 SIZES)

RIL0060 X-IUM CARBON PREMIUM SKATE



X-IUM PREMIUM + SC

HEEL FULL PREMIUM CARBON CHASSIS CUFF FULL PREMIUM CARBON CUFF LOCKING SPIRAL ZIPPER CARBON PREMIUM SKATE SOLE 95-MEDIUM FIT WEIGHT 1020 g / 42 SIZES 38 - 46 (1/2 SIZES)

RIL0120 X-IUM CARBON PREMIUM SC COURSE



X-IUM CARBON PREMIUM SKATE

HEEL EXTERNAL CARBON HEEL COUNTER CUFF CARBON CUFF LOCKING SIDE ZIPPER (+2CM) + VELCRO STRAP SOLE CARBON EXPERT SKATING FIT 95-MEDIUM FIT WEIGHT 965 g / 42 SIZES 38 - 46 (1/2 SIZES)

X-IUM CARBON PREMIUM SKATE RIL0010



X-IUM W.C. SKATE

HEEL	NEW CARBON REINFORCED HEEL
CUFF	CARBON REINFORCED CUFF
LOCKING	CENTRAL ZIPPER + VELCRO STRAP
SOLE	EXPERT SKATE
FIT	95-MEDIUM FIT
WEIGHT	1100 g / 42
SIZES	37 - 47 (1/2 SIZES)

RIL0100 X-IUM W.C. SKATE




RACE EXPERT CLASSIC

Rossignol is rising to every challenge with the X-IUM Premium Classic +. Thanks to its Thermodur carbon chassis, this boot offers a fusion of extreme lightness, maximised front flexion and optimised torsional rigidity.

The Spiral Zipper concept, which wraps around the calf, and higher stem enhance comfort, foot support and freedom of movement and maximise sensations on snow.



TECHNOLOGIES



BENEFITS FOR THE RACER

- 1 > Maximised front flexion
- 2 > Optimised torsional rigidity
- 3 > Lightness



The Spiral Zipper concept

The Spiral Zipper concept, which wraps around the calf, and higher stem enhance comfort, foot support and freedom of movement and maximise sensations on snow. The revised stem construction also improves proprioception for greater precision and optimum control of the ski.



X-IUM CARBON PREMIUM + CLASSIC

HEEL	FULL PREMIUM CARBON CHASSIS
LOCKING	SPIRAL ZIPPER
SOLE	CARBON PREMIUM CLASSIC
FIT	95-MEDIUM FIT
WEIGHT	665 g / 42
SIZES	38 - 46 (1/2 SIZES)

X-IUM CARBON PREMIUM + CLASSIC

RIL0070



EEL	EXTERNAL CARBON HEEL COUNTER	
UFF	CARBON CUFF	
OCKING	SIDE ZIPPER + VELCRO STRAP	
OLE	EXPERT CLASSIC	
IT	95-MEDIUM FIT	
/EIGHT	765 g / 42	,
ZES	38 - 46 (1/2 SIZES)	
		-

X-IUM PREMIUM CLASSIC



X-IUM W.C. CLASSIC

RILO110	X-IUM W.C. CLASSIC
SIZES	37 - 47 (1/2 SIZES)
WEIGHT	794 g / 42
FIT	95-MEDIUM FIT
SOLE	EXPERT CLASSIC
LOCKING	CENTRAL ZIPPER
HEEL	INTERNAL 3D PLASTIC REINFORCEMENT

OVERBOOTS

RIL0020

X-IUM PREMIUM CLASSIC



OVERBOOT

SIZES	S - M - L - XL - XXL
RKLW100	OVERBOOT



WALKING OVERBOOT

SIZES	38,5 - 46,5
RKLW601	WALKING OVERBOOT



RACE PERFORMANCE **SKATING**

High-tech designs spanning the entire Race Performance range elevate this line to a whole new level.



X-IUM SKATE

X-8 SC

34

BOOTS

REINFORCEMENT DUAL CORE CUFF 3D CARBON + SOFT TOUCH PROTECTION LOCKING CENTRAL ZIPPER + VELCRO STRAF SOLE EXPERT SKATE FIT 95-MEDIUM FIT WEIGHT 1060 g / 42		
CUFF PROTECTION LOCKING CENTRAL ZIPPER + VELCRO STRAF SOLE EXPERT SKATE FIT 95-MEDIUM FIT WEIGHT 1060 g / 42	HEEL	EXTERNAL 3D PLASTIC REINFORCEMENT DUAL CORE
SOLE EXPERT SKATE FIT 95-MEDIUM FIT WEIGHT 1060 g / 42	CUFF	3D CARBON + SOFT TOUCH PROTECTION
FIT 95-MEDIUM FIT WEIGHT 1060 g / 42	LOCKING	CENTRAL ZIPPER + VELCRO STRAP
WEIGHT 1060 g / 42	SOLE	EXPERT SKATE
1000 g / 1.	FIT	95-MEDIUM FIT
SIZES 37 - 47	WEIGHT	1060 g / 42
	SIZES	37 - 47

RIK1310 X-IUM SKATE



X-10 SKATE

RIK1300

HEEL	EXTERNAL 3D PLASTIC REINFORCEMENT DUAL CORE
CUFF	3D INJECTION DUAL CORE + NEW SOFT TOUCH PROTECTION
LOCKING	CENTRAL ZIPPER + VELCRO STRAP
SOLE	EXPERT SKATE
FIT	95-MEDIUM FIT
WEIGHT	1110 g / 42
SIZES	37 - 47

X-10 SKATE



X-6 SKATE

RIK1270	X-8 SC	RIJW220	X-6 SKATE
SIZES	36 - 49	SIZES	35 - 49
WEIGHT	1250 g / 42	WEIGHT	1200 g / 42
FIT	97-LARGE FIT	FIT	97-LARGE FIT
SOLE	SPORT	SOLE	SPORT
LOCKING	CENTRAL ZIPPER + VELCRO STRAP	LOCKING	CENTRAL ZIPPER + VELCRO STRAP
CUFF	INJECTION + NEW SOFT TOUCH PROTECTION	CUFF	3D INJECTION HIGH CUFF FREE SUPPORT
HEEL	EXTERNAL 3D PLASTIC REINFORCEMENT DUAL CORE	HEEL	EXTERNAL REINFORCEMENT PLASTIC



X-8 SKATE

REINFORCEMENT DUAL CORE CUFF INJECTION + NEW SOFT TOUCH PROTECTION LOCKING CENTRAL ZIPPER + VELCRO STRAF SOLE SPORT FIT 97-LARGE FIT WEIGHT 1290 g / 42	RIK1280	X-8 SKATE
REINFORCEMENT DUAL CORE CUFF INJECTION + NEW SOFT TOUCH PROTECTION LOCKING CENTRAL ZIPPER + VELCRO STRAF SOLE SPORT FIT 97-LARGE FIT	SIZES	36 - 49
REINFORCEMENT DUAL CORE CUFF INJECTION + NEW SOFT TOUCH PROTECTION LOCKING CENTRAL ZIPPER + VELCRO STRAF SOLE SPORT	WEIGHT	1290 g / 42
REINFORCEMENT DUAL CORE CUFF INJECTION + NEW SOFT TOUCH PROTECTION LOCKING CENTRAL ZIPPER + VELCRO STRAF	FIT	97-LARGE FIT
REINFORCEMENT DUAL CORE CUFF INJECTION + NEW SOFT TOUCH PROTECTION	SOLE	SPORT
REINFORCEMENT DUAL CORE INJECTION + NEW SOFT TOUCH	LOCKING	CENTRAL ZIPPER + VELCRO STRAP
HEEL	CUFF	INJECTION + NEW SOFT TOUCH PROTECTION
	HEEL	EXTERNAL 3D PLASTIC REINFORCEMENT DUAL CORE



X-6 SC

RIJW210	X-6 SC
SIZES	35 - 49
WEIGHT	1180 g / 42
FIT	97-LARGE FIT
SOLE	SPORT
LOCKING	CENTRAL ZIPPER + VELCRO STRAP
CUFF	3D INJECTION HIGH CUFF FREE SUPPORT
HEEL	EXTERNAL REINFORCEMENT PLASTIC



Rossignol's Race Performance range is based on strong concepts such as TECH CONTROL WRAP, an internal cuff developed to provide greater stability in Classic skiing,

as well as DUAL CORE, designed to allow very precise adjustment of hard and flexible areas on the external structure of the boot.



X-10 CLASSIC

NORDIC

20**22/2023**

RIK1290	X-10 CLASSIC
SIZES	37 - 47
WEIGHT	800 g / 42
FIT	95-MEDIUM FIT
SOLE	EXPERT CLASSIC
LOCKING	CENTRAL ZIPPER
HEEL	EXTERNAL 3D PLASTIC REINFORCEMENT DUAL CORE



The new TECH CONTROL WRAP concept developed on the X-10 Classic gives this boot an exceptional level of stability in classic technique whatever the type of snow and terrain. This ultra-light collar, which wraps around the ankle, establishes an extremely effective connection between the ankle, the upper of the boot and the rigid parts. It is both flexible and very efficient and allows the skier to make real progress in all phases of guiding and controlling the ski, as well as in descents.



X-8 CLASSIC

HEEL	EXTERNAL 3D PLASTIC REINFORCEMENT DUAL CORE
LOCKING	CENTRAL ZIPPER
SOLE	SPORT
FIT	97-LARGE FIT
WEIGHT	980 g / 42
SIZES	36 - 49



X-6 CLASSIC

HEEL	INTERNAL REINFORCEMENT PLASTIC
LOCKING	CENTRAL ZIPPER
SOLE	SPOR
FIT	97-LARGE FI
WEIGHT	980 g / 42
SIZES	35 - 49

RIK1260	X-8 CLASSIC		
---------	-------------	--	--

RIJW200 X-	CLASSIC
------------	---------

TOURING

This year, Rossignol is revising its **Touring** range for greater technical excellence and comfort. **The materials provide comfort, watertightness and lightness** as well as a real aesthetic advantage.



X-5 OT

SIZES	35 - 49
WEIGHT	940 g / 42
FIT	100-COMFORT FIT
SOLE	TOURING
LOCKING	CENTRAL ZIPPER + VELCRO STRAP
CUFF	3D INJECTION HIGH CUFF FREE SUPPORT
HEEL	EXTERNAL REINFORCEMENT PLASTIC

HEEL	EXTERNAL REINFORCEMENT PLASTIC
CUFF	3D INJECTION HIGH CUFF FREE SUPPORT
LOCKING	CENTRAL ZIPPER + VELCRO STRAP
SOLE	TOURING
FIT	100-COMFORT FIT
WEIGHT	1140 g / 42

XC-5

35 - 49

35 - 49 SIZES RIJW160

XC-5



X-1 ULTRA

35 - 50
35 - 50
940 g / 42
100-COMFORT FIT
TOURING
CENTRAL ZIPPER
LATERAL REINFORCEMENT



X-1

MENT	HEEL	PVC REINFORCEMENT
PPER	SOLE	TOURING
IRING	FIT	100-COMFORT FIT
T FIT	WEIGHT	1000 g / 42
g / 42	SIZES	35 - 52
5 - 50		

RIJW070 X-1



XC-3

36

AC	
HEEL	EXTERNAL REINFORCEMENT PLASTIC
CUFF	3D INJECTION HIGH CUFF SUPPORT
LOCKING	CENTRAL ZIPPER + VELCRO STRAP
SOLE	TOURING
FIT	100-COMFORT FIT
WEIGHT	1100 g / 42
SIZES	35 - 49
RIJW150	XC-3



XC-2

HEEL	LATERAL REINFORCEMENT
LOCKING	CENTRAL ZIPPER
SOLE	TOURING
FIT	100-COMFORT FIT
WEIGHT	940 g / 42
SIZES	35 - 49

RIJW090	XC-2	
---------	------	--



X-TOUR ULTRA

HEEL	LATERAL REINFORCEMENT
LOCKING	CENTRAL ZIPPER
SOLE	TOURING
FIT	100-COMFORT FIT
WEIGHT	1000 g / 42
SIZES	35 - 50





X-R

HEEL	PVC REINFORCEMENT
SOLE	TOURING
FIT	100-COMFORT FIT
WEIGHT	1000 g / 42
SIZES	35 - 49

RIKW030	X-R	
KIIKWOSO	X IX	

BOOTS

NORDIC

20**22/2023**

BACKCOUNTRY

The development of **Backcountry** called for innovation and new concepts. The result is **Xplore**: a combination of boots and bindings integrated in this completely innovative

approach. It encourages better mobility and provides greater stability and control.

It therefore expands horizons for both novices and experts.

JUNIOR

We pay particular attention to young skiers, for whom we have developed a complete range of boots tailored to their body type and level of proficiency.

The **Racing** boots benefit from top-of-the-range advances, while the **Touring** boots incorporate the finest materials to ensure comfort and warmth.



XP-12

100-COMFORT FIT 1580 g / 42 36 - 48
100-COMFORT FIT
EXPLORE
CENTRAL ZIPPER + VELCRO STRAP + GAITER
EXTERNAL INJECTED RUBBER REINFORCEMENT
INTERNAL MOULDED REINFORCEMENT



BC X-10

FIT 100-COMFC WEIGHT 1720	
REINFORCEMENT DUAL CUFF 3D INJECTION DUAL CORE- TOUCH PROTE LOCKING CENTRAL 2 + VELCRO STRAP + C SOLE FIT 100-COMFC	36 - 48
REINFORCEMENT DUAL CUFF 3D INJECTION DUAL CORE- TOUCH PROTE LOCKING CENTRAL + VELCRO STRAP + C	0 g / 43
REINFORCEMENT DUAL CUFF 3D INJECTION DUAL CORE- TOUCH PROTE LOCKING CENTRAL 2 + VELCRO STRAP + C	ORT FIT
REINFORCEMENT DUAL CUFF 3D INJECTION DUAL CORE- TOUCH PROTE LOCKING CENTRAL 2	NNN BC
REINFORCEMENT DUAL 3D INJECTION DUAL CORE	
HEEL	
EVIEDNAL ZD DI	



BC X-6

REINFORCEMENT CUFF 3D INJECTION HIGH CUFF FREE SUPPORT CENTRAL ZIPPER + VELCRO STRAP + GAITER SOLE NNN BC FIT 100-COMFORT FIT WEIGHT REINFORCEMENT	RILW850	BC X-6
CUFF CUFF	SIZES	36 - 48
CUFF CUFF	WEIGHT	1580 g / 43
CUFF CUFF CUFF CUFF CUFF CUFF CENTRAL ZIPPER + VELCRO STRAP + GAITER	FIT	100-COMFORT FIT
CUFF REINFORCEMENT CUFF 3D INJECTION HIGH CUFF FREE SUPPORT CENTRAL ZIPPER	SOLE	NNN BC
REINFORCEMENT 3D INJECTION HIGH CUFF	LOCKING	CENTRAL ZIPPER + VELCRO STRAP + GAITER
HEEL	CUFF	3D INJECTION HIGH CUFF FREE SUPPORT
	HEEL	EXTERNAL PLASTIC REINFORCEMENT



X-IUM JR SC

HEEL	EXTERNAL 3D PLASTIC REINFORCEMENT DUAL CORE
CUFF	3D INJECTION DUAL CORE + NEW SOFT TOUCH PROTECTION
LOCKING	CENTRAL ZIPPER + VELCRO STRAP
SOLE	SPORT
FIT	97-LARGE FIT
WEIGHT	1200 g / 42
SIZES	33 - 42

RIL5660	X-IUM JR SC



X-IUM J CLASSIC

HEEL	EXTERNAL 3D PLASTIC REINFORCEMENT
LOCKING	CENTRAL ZIPPER + VELCRO STRAP
SOLE	T4 MONO
FIT	97-LARGE FIT
WEIGHT	1170 g / 41
SIZES	33 - 42



BC X-5

RILW830	BC X-5
SIZES	36 - 48
WEIGHT	1380 g / 43
FIT	100 - COMFORT FIT
SOLE	NNN BC
LOCKING	METALLIC HOOK + VELCRO STRAP
CUFF	3D INJECTION HIGH CUFF FREE SUPPORT
HEEL	EXTERNAL PLASTIC REINFORCEMENT



BC X-2

HEEL	PVC REINFORCEMENT
LOCKING	METALLIC HOOK
SOLE	NNN BC
FIT	100 - COMFORT FIT
WEIGHT	1320 g / 43
SIZES	36 - 48

RILW810	BC X- 2	



COMP J

RIHW650	COMP J
SIZES	30 - 42
WEIGHT	800 g / 42
FIT	100-COMFORT FIT
SOLE	SPORT
LOCKING	CENTRAL ZIPPER + VELCRO STRAP
CUFF	INJECTION HIGH CUFF FREE SUPPORT
HEEL	EXTERNAL PLASTIC REINFORCEMENT



X-1 JUNIOR

HEEL	PVC REINFORCEMENT
_OCKING	METALLIC HOOK
SOLE	T4 JR MONO
=IT	JR-COMFORT FIT
WEIGHT	660 g / 33
SIZES	26 - 4

RIHW600	X-1 JUNIOR
---------	------------

ROSSIGNOL W

RACE EXPERT

With its Race Expert sole, Carbon "Thermo adjustable Fit" cuff and adjustable strap, the X-IUM World Cup boots have been developed for women looking for high-performance, lightweight and efficient equipment.





X-IUM W.C. SKATE FW

35 - 43,5 (1/2 SIZES)
1100 g /42
93-LOW VOLUME FIT
EXPERT SKATE
CENTRAL ZIPPER + VELCRO STRAP
CARBON REINFORCED CUFF
NEW CARBON REINFORCED HEEL

X-IUM W.C. CLASSIC FW

RIL0210	X-IUM W.C. CLASSIC FW
SIZES	35 - 43,5 (1/2 SIZES)
WEIGHT	794 g / 42
FIT	93-LOW VOLUME FIT
SOLE	EXPERT CLASSIC
LOCKING	CENTRAL ZIPPER
HEEL	INTERNAL 3D PLASTIC REINFORCEMENT

PERFORMANCE

The X-10 and X-8 models are built with the DUAL CORE concept. Rossignol's exclusive co-injection process makes it possible to pinpoint more rigid areas of the cuff and back stiffener for optimum stability, ease, control and

efficiency, while at the same time retaining more flexible areas to create a level of comfort that will be particularly appreciated by women skiers.







X-10 SKATE FW

RIK1250	X-10 SKATE FW
SIZES	37 - 44
WEIGHT	1110 g /42
FIT	93-LOW VOLUME FIT
SOLE	EXPERT SKATE
LOCKING	CENTRAL ZIPPER + VELCRO STRAP
CUFF	3D INJECTION DUAL CORE + NEW SOFT TOUCH PROTECTION
HEEL	EXTERNAL 3D PLASTIC REINFORCEMENT DUAL CORE

X-8 SKATE FW

RIK1240	X-8 SKATE FW
SIZES	35 - 44
WEIGHT	1240 g / 42
FIT	97-LARGE FIT
SOLE	SPORT
LOCKING	CENTRAL ZIPPER + VELCRO STRAF
CUFF	INJECTION + NEW SOFT TOUCH PROTECTION
HEEL	EXTERNAL 3D PLASTIC REINFORCEMENT DUAL CORE

X-8 CLASSIC FW

HEEL	EXTERNAL 3D PLASTIC REINFORCEMENT DUAL CORE
LOCKING	CENTRAL ZIPPER
SOLE	SPORT
FIT	97-LARGE FIT
WEIGHT	940 g / 42
SIZES	35 - 44

RIK1230	X-8 CLASSIC FW

WOMEN

Rossignol is for skiers of all levels and skiing disciplines. We have therefore developed specific boot dimensions, materials and designs. Rossignol's For Women line is a complete range extending from the Race

Expert segment to Touring and Backcountry. This range is naturally also inspired by

technical innovations developed on unisex

The emphasis is always on three elements: warmth, comfort and perfect adaptation

Cup athletes are, of course, asked to help us

develop our Race Expert and Performance

to skiers' body types. Our women World

products.

boots.

RACE OUTDOOR JUNIOR

TOURING

The **Touring** boots feature a liner and dimensions specially developed for the female body. **The lining is more comfortable and cosy, with optimum warmth** to avoid any compromises when it comes to comfort.



X-5 OT FW

HEEL	EXTERNAL REINFORCEMENT PLASTIC
CUFF	3D INJECTION HIGH CUFF FREE SUPPORT
LOCKING	CENTRAL ZIPPER + VELCRO STRAP
SOLE	TOURING
FIT	100-COMFORT FIT
WEIGHT	1280 g / 42
SIZES	35 - 44

RIJW460 X-5 OT FW



XC-5 FW

EXTERNAL REINFORCEMENT PLASTIC
3D INJECTION HIGH CUFF FREE SUPPORT
CENTRAL ZIPPER + VELCRO STRAP
TOURING
100-COMFORT FIT
1080 g / 41
35 - 44

RIJW450 XC-5 FW



XC-3 FW

HEEL	EXTERNAL REINFORCEMENT PLASTIC
CUFF	3D INJECTION HIGH CUFF SUPPORT
LOCKING	CENTRAL ZIPPER + VELCRO STRAP
SOLE	TOURING
FIT	100-COMFORT FIT
WEIGHT	1020 g / 41
SIZES	35 - 44

RIJW430 XC-3 FW



XC-2 FW

HEEL	LATERAL REINFORCEMENT
LOCKING	CENTRAL ZIPPER
SOLE	TOURING
FIT	100-COMFORT FIT
WEIGHT	920 g / 41
SIZES	35 - 44

RIJW440 XC-2 FW



X-1 ULTRA FW

HEEL	LATERAL REINFORCEMENT
LOCKING	CENTRAL ZIPPER
SOLE	TOURING
FIT	100-COMFORT FIT
WEIGHT	920 g / 41
SIZES	35 - 44

l



X-1 FW

HEEL	PVC REINFORCEMEN
SOLE	TOURIN
FIT	100-COMFORT FI
WEIGHT	980 g / 4
SIZES	35 - 4

IJW410	X-1 FW

BACKCOUNTRY

These two **Backcountry** models strive to provide the most **effective and reliable solutions for off-piste skiing**. Nothing is left to chance in terms of materials or the construction of these boots, which can take you to vast snowy expanses all over the world.

Particular attention has been paid to comfort and warmth.



BC 6 FW

NORDIC 20**22/2023**

NORDIC

20**22/2023**

35 - 4
1570 g / 4
100-COMFORT FI
NNN B
CENTRAL ZIPPEI + VELCRO STRAP + GAITEI
3D INJECTION HIGH CUF FREE SUPPOR
EXTERNAL PLASTI REINFORCEMEN



BC 5 FW

RILW820	BC 5 FW
SIZES	35 - 44
WEIGHT	1380 g / 43
FIT	100-COMFORT FIT
SOLE	NNN BC
LOCKING	METALLIC HOOK + VELCRO STRAP
HEEL	EXTERNAL PLASTIC REINFORCEMENT



NORDIC

2022/2023

BOOTS TECHNOLOGIES

This year Rossignol completes its range of TURMANIC® soles with two new carbon COURSE soles. Thanks to the CARBON THERMODURE technology, the sole-back stiffener becomes one unit, for precision and maximum

energy transmission. This sole-back stiffener unit creates an extremely highperformance carbon chassis when it comes to steering the ski.

SOLES

TURNAMIC®

A RANGE OF SEVEN DIFFERENT SOLES SEGMENTS OUR BOOT RANGE TO MEET TO THE VARYING EXPECTATIONS OF USERS.

1

CARBON PREMIUM SKATING



Technology:

• CARBON THERMODUR Rigidity and flex skating.

4

EXPERT SKATING



The rigid central "Carbon Aspect" insert provides strengthened torsional rigidity.

7

TOURING



The flexible central insert gives the boots optimum comfort as well as torsional rigidity for added stability. 2

CARBON PREMIUM CLASSIC



Technology:
• CARBON THERMODUR
Rigidity and flex classic.

5

EXPERT CLASSIC



The flexible central insert allows for a natural foot roll during propulsion.

3

CARBON EXPERT SKATING



Technology:
• CARBON
Rigidity and flex skating.

6

SPORT



The bi-injection insert provides optimum feel for sports skiers.

THE CHASSIS

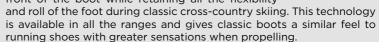
3 POSITIONS SENSOR

The sole is built around three fundamental support points: the front of the first and fifth metatarsal bones and the heel to maximise the performance and comfort of the boot.



AXIS PROTECTOR

Our competitors mould the binding axis directly into the sole. Rossignol has adopted a different approach by integrating the axis into an independent and extremely hard-wearing plastic part, which is then incorporated into the chassis to avoid stiffening the front of the boot while retaining all the flexibility



THE CENTRAL INSERT

Rossignol has designed various inserts to give each sole a specific set of attributes tailored to each technique (skating/classic) and the level of use (race/sport/touring). By manipulating their materials and their density and altering the shape of the central insert, each sole excels in behaving exactly how skiers need them.

1

FOR SKATING MODELS

A "Carbon Aspect" central insert increases the sole's torsional rigidity. Its specific Skating shape improves efficiency during propulsion and increases stability when striding.



3

FOR SPORT PERFORMANCE MODELS

A bi-technical insert brings the best compromise to boots designed for our sports customers.



THE MID SOLE

The mid sole acts as an interface between the external sole and the boot. It determines the required flexibility and rigidity. Their importance is such that Rossignol is focusing its development efforts on the comfort and ergonomics that mid soles can procure.

LOW PROFILE

The sole boasts a slim-line design, so that the skier's foot is as close to the snow as possible, thereby delivering lightness, feeling and superior control.



GRIP TECH

Crampons with a unique design and composition for comfortable and safe walking.





2

FOR CLASSIC MODELS

A soft plastic central insert allows for natural foot roll during propulsion and a double guide



groove across the entire length of the sole offers better control for groomed trails.

4

FOR TOURING MODELS

An extremely soft and flexible central insert produces a comfortable boot with excellent tor-



45

sional rigidity for even greater stability.



44

1 EXTERNAL CONSTRUCTION



EDGE ENERGY SENSOR

A stiffer waist to increase acceleration.



3D CARBON PROFILE

A more consistent ski structure for superior control.



SUPRA EDGE

Reinforced edges for greater stability.



ACTIV'CAP

ACTIV'CAP



Combination of two materials (RossiCap + multidirectional

fibreglass).

2 INTERNAL CONSTRUCTION





NOMEX

Construction of a honeycomb core for extreme lightness.





WOOD AIR

Wood construction with air

3 SOLES

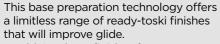


SKATING DOUBLE GUIDE GROOVE

Stabilizes the ski and facilitates tracking whatever its position.










STONEFINISH

NUMERICFINISH World Cup base finishes for everyone!



POSITRACK

ARPLUS

AR PLUS WAXLESS PATTERN

Cut into the base itself, this AR waxless pattern is the perfect compromise between retention and gliding. Perfect for rental use.

CENTRAL-EDGE

Helps to focus the skier's energy beneath the waist and optimises efficiency and energy transmission.



LOWER TIP

Softer and lighter tips and tails for a more balanced ski.



NOMEX

Construction of a honeycomb core for extreme lightness.



AIR TIP

The AIR TIP base lightens the ski and improves acceleration whether using the double push or alternative technique.

LDC PREMIUM CORE A lighter construction, reinforced with



R-SKIN WAXLESS PATTERN

AR POSITRACK WAXLESS

almost identically to a waxed ski,

The synthetic waxless pattern behaves

boasting easy grip on all types of snow

and excellent glide performance whatever

Thermoformed waxless pattern delivering

very pleasant glide and excellent grip.



LDC CORE

the conditions.

PATTERN

Lighter structure.

THERMO ADJUSTABLE

THERMO ADJUSTABLE FIT

Thermoformable materials are heated so that boot volume can be changed. The boot adapts itself to the foot. Tailor-made!

- Comfort
- Precision
- Feel.



MOBILE CUFF

Optimal freedom of fore/aft movement combined with torsional rigidity for total control.



SHORT SKI CONCEPT

An exclusive Rossignol concept that guarantees maneuverability. **SHORTSIZE** Facilitates acceleration and makes skating movements more dynamic.



PARALEL

A parallel sidecut is especially well suited to track skiing.

SOFTTOUCH

ASYMMETRIC



WIDE SIDECUT

A sidecut that's at ease in all conditions, on all terrain.

5 BOOTS CONSTRUCTION



4 SIZES

RACINGCOBRA

MEDIUM

CARBON THERMODUR CHASSIS

Sole unit made from a single piece of 100% carbon THERMODUR

- Maximised torsional rigidity
- Optimised front flexion

COBRA RACING

of the glide phase.

MEDIUM SIDECUT

on and off track.

This versatile sidecut

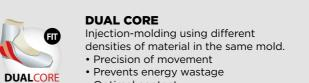
enables you to ski both

For extremely stable, fluid skating.

Enables the skier to come back into

the direction of travel faster at the end


• Energy transmission





• Optimal contact.

- **CARBON CUFF** • 100% carbon cuff
- Optimal power transfer.





WOMEN LINING

Arch support

• Torsional rigidity

SOFT TOUCH

Comfort

Control

• Fit.

interface membrane.

- Fleece for warmth and protection

Ultra-comfortable control thanks to the

ASYMMETRIC BACK STIFFENER

Stiffener to suit every situation.

• Well-supported, stable platform.

• Ultimate comfort.



LOW VOLUME FIT (LVF)

A unisex alternative for more slender feet (Low Volume Fit). Personal attention! • Easy foot entry and close fit

- 100% feel
- Total envelopment of the foot.



TECH CONTROL WRAP

A light and effective concept that opens up real sensations in Classic together with stability and easier ski control.

6 ADJUSTMENT



DOUBLE LACING SYSTEM

independent control of **DOUBLELACING** mid and forefoot closure for more comfort and precision.

A single system provides




SPEEDLACE LOCK

Rapid, easy closure for better support **SPEEDLACE** of the foot and more precision.



ADJUSTABLE STRAP For more support and control.

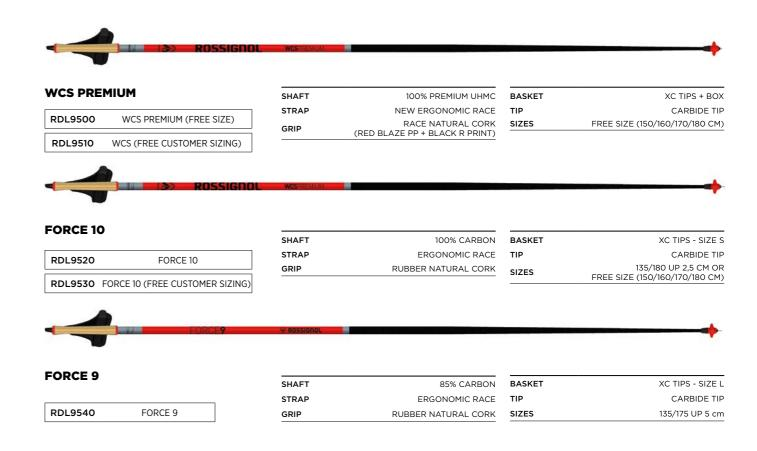





Rossignol has developed a very comprehensive range of poles which coordinate ideally with the different ski ranges to provide the perfect solution for all Nordic skiing styles. From shafts to grips, baskets and straps, nothing has been left to chance. Every detail has been studied with painstaking care to ensure the same high level of satisfaction, pleasure and performance for all users, from World Cup racer to beginner.

NORDIC 20**22/2023** RACE | OUTDOOR | JUNIOR

RACE EXPERT




PERFORMANCE





TOURING



BACKCOUNTRY



ADJUSTABLE BC 100

50

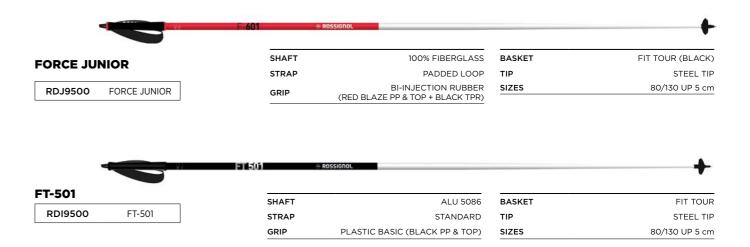
RDI9550 ADJUSTABLE BC 100

SHAFT ALU 7075 (LOWER SHAFT) ALU
6061 (UPPER SHAFT)

STRAP PADDED LOOP
BI-INJECTION RUBBER
(BLACK PP+ BLACK TPR+ BLACK TOP)


BASKET	SB-85 BLACK
TIP	STEEL TIP
SIZES	UNIC SIZE - ADJUSTABLE

JUNIOR



RACE | OUTDOOR | JUNIOR

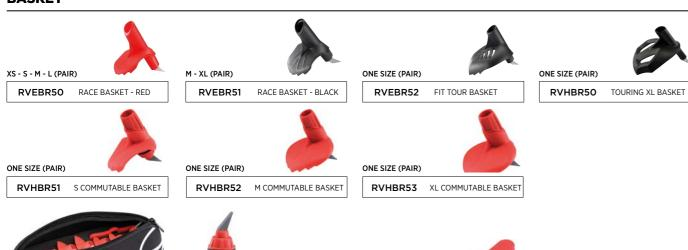
RENTAL





SPARE PARTS

BASKET



RVHBT50 XC-TIPS FULL BOX

PAIR OF: XC-Tips, Nuts, Roller ski Basket, commutable S Basket, commutable L Basket, commutable XL Basket, XC-Tips

RVHBT51 XC-TIPS ROAD KIT

PAIR OF: XC-Tips, Nuts, Roller ski Basket, XC-Tips Tool (unit)



RVHBT52 XC-TIPS NUTS & TOOL

XC-TIPS NUTS (PAIR)

STRAP



RVEBS52 PREMIUM RACE BIATHLON STRAP



RVJBS51 PREMIUM RACE BIATHLON STRAP



RVJBS50 PREMIUM RACE STRAP



XS - S - M - L - XL - XXL

RVEBS50 ERGONOMIC
RACE STRAP



XS - S - M - L - XL - XXL

RVEBS51 ERGONOMIC
STRAP



RVEBS53 PADDED LOOP STRAP



RVEBS54 STANDARD STRAP

GRIP



RVEBW50 RUBBER NATURAL CORK



RVEBW51 RUBBER NATURAL CORK



RVEBW52 PLASTIC NATURAL CORK



RVEBW53 BI INJECTION RUBBER



RVEBW54 PLASTIC

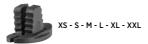
LATCH

RVEBW55 RACING GRIP WEDGE - RED



XS - S - M - L - XL - XXL





TECHNICAL EQUIPMENT

Rossignol's Nordic luggage range is perfect for carrying everything you need when skiing.

Carry skis and poles in special bags, water and snacks in the **thermobelt and bottle holder**, and your belongings on your back in the Backcountry with our **R-Pack**... All our bags and accessories have been designed to meet the needs of Nordic skiers.



TYPE

DIMENSION

RKLB205

WEIGHT

NORDIC RIFLE BAG

BAGS



HERO COMPACT BOOT PACK

TYPE EQUIPMENT BAG VOLUME 35 L DIMENSION L290*W140*550mm WEIGHT 1.30 kg

RKLB104



HERO EXPLORER BAG

EQUIPMENT BAG VOLUME 125 L DIMENSION L790*W390*H450mm WEIGHT 4.25 kg

RKLB111



HERO CABIN BAG

EQUIPMENT BAG VOLUME 50 L DIMENSION L520*W320*H300mm WEIGHT 2.70 kg

RKLB110



HERO HEATED BAG

EQUIPMENT BAG TYPE VOLUME I 460*W430*H340 mm DIMENSION WEIGHT 1.80 kg 120 V RKLB112 230 V RKLB113



HERO SKI WHEELED 2/3P 210 CM

TYPE SKLBAG VOLUME 3 PAIRS / 210 CM DIMENSION L2150*W360*H225 mm WEIGHT 6.20 kg

RKLB107



ESCAPER ACTIVE 8L

TYPE MULTI-ACTIVITY BAGS VOLUME 8 L DIMENSION L210*W80*H480 mm WEIGHT 0.30 kg

POLES

RKLB209



ESCAPER BIKE 12L

TYPE MULTI-ACTIVITY BAGS VOLUME 12 L L210*W120*H480 mm DIMENSION WEIGHT 0.60 kg

RKLB210



NORDIC 4 PAIRS POLES TUBE HOT RED

TYPE ACCESSORIES 4 PAIRS / 175 CM VOLUME DIMENSION L1750*Ø130 mm WEIGHT 0.25 kg

RKLB207



NORDIC SKI STRAPS

TYPE ACCESSORIES 5 mm EVA + LARGE MATERIAL ELASTIC DIMENSION L160*W5*H60 mm

RKIB206



ACCESSORIES

1.0 kg

L1200*H260*W50 mm

ESCAPER BELT 3L

TYPE ACCESSORIES VOLUME 3 L DIMENSION L280*W80*H150 mm WEIGHT 0.25 kg

RKLB212

















ESCAPER TOUR 25L

MULTI-ACTIVITY BAGS TYPE VOLUME 25 L DIMENSION L275*W140*H550 mm WEIGHT 0.90 kg

RKLB211



HERO SKI BAG 4P 240 CM

54

TYPE SKI BAG 4 PAIRS / 230 CM VOLUME DIMENSION WEIGHT





HERO SKI BAG 2/3P ADJUSTABLE 190/220 CM

TYPE SKI BAG VOLUME 3 PAIRS / 190 TO 220 CM DIMENSION L1900-2200*W300*H250mm WEIGHT

RKLB106



NORDIC THERMO BELT HOT RED

TYPE ACCESSORIES DIMENSION L140*W250*H100 mm WEIGHT 0,25 kg

RKLB206



LARGE WATER BOTTLE 800 ml

TYPE ACCESSORIES VOLUME 0,8 L

RVKB001



BOTTLE HOLDER HOT RED

TYPE ACCESSORIES DIMENSION L370*H150 mm WEIGHT 0.25 kg

RULB001





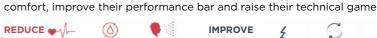
INFINI COMPRESSION

INFINI COMPRESSION RACE TOP











This new line combines a highly comfortable and hard-wearing LYCRA® SPORT-certified fabric with the new patented compression technology to allow users to enjoy supreme







RLIML04A











INFINI COMPRESSION RACE TIGHTS





W INFINI COMPRESSION RACE TIGHTS

RLIWU03A

W INFINI COMPRESSION RACE TOP

RLIWL04A

CARRON RI ACK 977

The Poursuite Warm Jacket is a cross-country ski jacket with 37.5° technology guaranteeing excellent moisture wicking and temperature













and quilted lining on the chest area.





POURSUITE WARM JKT

RLIMJ21



POURSUITE JKT









POURSUITE PANT

RLIMP09

RLIMJ22

WOMEN











W POURSUITE WARM JKT

RLIWJ19



RLIWJ20

W POURSUITE JKT













W POURSUITE PANT

RLIWP09

ROSSIGNOL

APPAREL

ACTIVE Discover our full range of technical Nordic skiing

Using 37.5® technology for optimum thermoregulation when training or racing and INFINI compression technology to boost performance, this range developed with top athletes such as Martin Fourcade will really help

clothing for every time you take your skis out.

you get the best out of your Nordic skiing.

TOURING



SOFTSHELL JKT

RLIMJ23



SOFTSHELL HOODIE JKT

RLLMJ09



SOFTSHELL PANT

RLIMP10









W SOFTSHELL JKT

RLIWJ21

RLLWJ06





W SOFTSHELL HOODIE JKT











W SOFTSHELL PANT

RLIWP10

ACCESSORIES GLOVES





BLACK 200

XC SOFTSHELL

SIZES XXS - XS - S - M - L - XL XXS - XS - S - M - L - XL STRETCH + FABRIC BODY SOFTSHELL AMARA PALM AMARA PRINT PRINT MARKING RLJMG20



XC ACTIVE

XXS - XS - S - M - L - XL SIZES BODY STRETCH PALM AMARA MARKING PRINT RLJMG05



POWDER PINK 337

INNER G - I TIP X3

INNER G - I TIP X3

DARK NAVY 715

SIZES TU POLYESTER - ELASTANE BODY PALM MARKING SUBLIMATION RLLMG09

BEANIES

XC ALPHA - I TIP

SIZES

BODY

PALM

MARKING

RLJMG19

XC WORLD CUP X3

SHELL 88% Polyester - 12% Elastane MARKING Brushed

RLLMH21



HEADBAND

XC WORLD CUP HB X3

SHELL 88% Polyester - 12% Elastane MARKING RLLMH22

BLACK 200



WRAP-AROUND SCARVES

100% Polyester

90% Polyester - 10% Elastane

ROSSI WARM NECK X3

SHELL 100% Polyester MARKING Sublimation RLLMH25

ROSSI TUBE X3

SHELL 100% Polyester MARKING Sublimation

RLLMH26

SHELL

PANELS

RLIMH06

BALACLAVA X3





ROSSIGNOL





DARK NAVY 715 POWDER PINK 337













TECHNICAL CHARTS

SKI

••••		ı	I	ı	ı	1		1	1
		STIFFNESS	CONSTRUCTION	CORE	WEIGHT	BASE/SKIN	PLATE	SIDECUT	SIZES
RACE EXP	ERT								
RHLCU04/ RHLCU01	X-IUM SKATING PREMIUM+ S1	Medium/ Stiff	Swing Tip, Carbon, Power Edge, Aero Tail, Topless	Nomex / Okoumé	500 g/188	K9000 NEW COLD	IFP	40 44 43 43	173-178-183- 188 - 193
RHLCU06/ RHLCU02/ RHLCU07	X-IUM SKATING PREMIUM+ S2	Soft/ Medium/ Stiff	Swing Tip, Carbon, Power Edge, Aero Tail, Topless	Nomex / Okoumé	540 g/188	K7000 NEW UNIVERSAL	IFP	40 44 43 43	173-178-183- 188 - 193
RHLCU08/ RHLCU03	X-IUM SKATING PREMIUM+ S3	Medium/ Stiff	Swing Tip, Carbon, Power Edge, Aero Tail, Topless	Nomex / Okoumé	500 g/188	K9002 RED NEW WET	IFP	40 44 43 43	173-178-183- 188 - 193
RHLCS01	X-IUM CLASSIC PREMIUM+ C1	Medium	3Edge energy sensor,R Profil, Activ'cap, R-Tip	Nomex / Okoumé	495 g/197	K7000 NEW UNIVERSAL	IFP	40/44/44/44	190 -197 -202-207
RHLCS08/ RHLCS02/ RHLCS09	X-IUM CLASSIC PREMIUM+ C2	Soft/ Medium/ Stiff	3Edge energy sensor,R Profil, Activ'cap, R-Tip	Nomex / Okoumé	495 g/197	K7000 NEW UNIVERSAL	IFP	40/44/44/44	190 -197 -202-207
RHLCS03	X-IUM CLASSIC PREMIUM+ C3	Medium	3Edge energy sensor,R Profil, Activ'cap, R-Tip	Nomex / Okoumé	495 g/197	K9002 RED NEW WET	IFP	40/44/44/44	190 -197 -202-207
RHLCL01/ RHLCL02	X-IUM SKATING WCS -S2	Medium/ Stiff	3D Carbon Profil, Supra Edge,Activ'cap, Low tip	Nomex / Okoumé	550 g/186	K7000 UNIVERSAL 2.0			167-173-180- 186 - 192
RHLCQ02/ RHLCQ03	X-IUM SKATING	Medium/ Stiff	R'Tip	Nomex / Okoumé	560 g/186	K7000 UNIVERSAL	IFP	40/44/43/43	173-180- 186 -192
RHLCP03	X-IUM CLASSIC	Medium	Activ'cap, R Tip	Nomex / Okoumé	550 g/198	K7000 UNIVERSAL	IFP	44 //	186-191- 198 -203- 208
RACE PER	FORMANCE								
RHKWF01	DELTA COURSE SKATING		Activ'Cap & Extended edge	Honeycomb / poplar / LDC+	570 g/186	K7000 UNIVERSAL	IFP	40/44/43/43	173-180- 186 -192
RHKCQ01	DELTA COMP SKATING		Activ'Cap & Extended edge	Honeycomb / poplar	630 g/180	K7000 UNIVERSAL	IFP	40/44/43/43	173-180- 186 -192
RHKCQ02	DELTA SPORT CLASSIC		Activ'Cap & Extended edges	Cardboard Honeycomb / poplar			IFP	40/44/43/43	173-180- 186 -192
RHKCW09	DELTA SPORT CLASSIC WAXBASE		Activ'Cap & Extended edges	Cardboard Honeycomb / poplar	630 g/196	K7000 UNIVERSAL	IFP	44//	184-189- 196 -201- 206
SKIN RACI	Ξ	1							
RHLCS05	X-IUM PREMIUM + R-SKIN	Medium	3Edge energy sensor,R Profil, Activ'cap, R-Tip	Nomex / Okoumé	495 g/197	K7000 SKIN Race Expert 100% Mohair	IFP	40/44/44/44	190 -197 -202-207
RHLCV01/ RHLCP05	X-IUM R-SKIN	Medium/ Stiff	Activ'cap	Nomex / Okoumé	550 g/198	K7000 SKIN Race Expert 100% Mohair	IFP	44 //	186-191- 198 -203- 208
RHKCV01/ RHKCP01	DELTA COMP R-SKIN	Medium/ Stiff	Activ'Cap	Cardboard honyeycomb / poplar	570 g/198	K7000 SKIN Race 100% Mohair	IFP	44 //	176-186-191- 198 - 203-208
RHLCT02/ RHLCT01	R SKIN ULTRA	Medium/ Stiff	Activ'Cap	Honeycomb-LDC Premium	690 g/198	K7000 SKIN Sport 100% Mohair	IFP	48/44/46	181-186-191-196- 201
RHLCX01/ RHLCW05	DELTA SPORT R-SKIN	Medium/ Stiff	Activ'Cap & Extended edges	Cardboard	630 g/196	K7000 SKIN Sport 60% Mohair	IFP	44//	184-189- 196 -201- 206
R-SKIN TO	UR								
RHKWC06	EVO XC 55 R-SKIN	-	Activ'cap, tail protector	Glass / LDC Core	700 g/185	K6000 Skin sport 60% Mohair	IFP	55/48/52	165-175-185-195
RHKWC08	EVO XC 60 R-SKIN	-	Activ'cap, tail protector	Glass / LDC Core	830 g/185	K6000 Skin sport 60% Mohair	IFP	60/50/55	165-175-185-195
RHJWC02	EVO XC 65 R-SKIN	-	Activ'cap, tail protector	Glass / LDC Core	850 g/185	K6000 Skin sport 60% Mohair	IFP	65/53/60	165-175-185-195
RHKWC01	R-SKIN ESCAPE	-	Activ'cap, tail protector	Glass / Light wood core	820 g/196	K5000 Skin sport 60% Mohair	IFP	51/47/49	176-186-191- 196 - 201-206

		CONSTRUCTION	CORE	WEIGHT	BASE/SKIN	PLATE	SIDECUT	SIZES
X-TOUR			0			ш.	0)	07
RHKWC09	X-TOUR ESCAPE POSITRACK	Activ'cap, tail protector	Glass / Light wood core	820 g/196	K5000	IFP	51/47/49	176-186-191- 196 - 201-206
RHKWC02	X-TOUR VENTURE WAXLESS	Activ'cap, tail protector	Glass / Light wood core	820 g/196	K5000	IFP	51/47/49	176-186-191- 196 - 201-206
EVO XT								
RHKWC11	EVO XT 55 IFP POSITRACK	Activ'cap, tail protector	LDC CORE	700 g/185	POSITRACK	IFP	55/48/52	S/165, M/175 , L/185, XL/195
RHKWC10	EVO XT 60 POSITRACK	Activ'cap, tail protector	LDC CORE	830 g/185	POSITRACK	IFP	60/50/55	S/165, M/175 , L/185, XL/195
EVO OT RHLZC01	EVO OT 60 IFP POSITRACK	Activ'Cap & partial	LDC CORE	840 g/185	POSITRACK	IFP	65/53/60	165- 175 -185-195-
RHLZD01/	EVO OT 65 POSITRACK	metal edge Activ'Cap & partial	LDC CORE	840 g/185	POSITRACK	IFP	65/53/60	205 165- 175 -185-195
RHLZD03	EVO OT 03T OSTITIACK	metal edge	LDC COKE	040 g/ 103	TOSITIACK		03/33/00	103 173 103 133
BACKCOU	NTRY							
RHLZH01	XP 120 POSITRACK	Activ' Cap & Steel Edge	LDC CORE	1600 g/180	POSITRACK	-	120/90/110	160- 170 -180
RHLZF01	XP 100 POSITRACK	Activ' Cap & Steel Edge	LDC CORE	1300 g/180	POSITRACK	-	110/78/95	160-170- 180 -190
RHLZE01	BC 80 POSITRACK	Activ' Cap & Steel Edge	LDC CORE	990 g/186	POSITRACK	-	80/60/70	166-176- 186 -196
RHLZD02	BC 65 POSITRACK	Activ' Cap & Steel Edge	LDC CORE	920 g/185	POSITRACK	-	65/53/60	165-175- 185 -195
JUNIOR R	ACE							
RHLCQ04	X-IUM SKATING WCS JUNIOR	Active cap, Extended edge	Hybrid core	500 g/153	K7000	IFP	42/44/44/44	143- 153 -163-173
RHLCP04	X-IUM CLASSIC WCS JUNIOR	Active cap, Extended edge	Hybrid core	500 g/156	K7000	IFP	40/44/44/44	156 -166-176-186
RHLWF03	Delta CLASSIC JUNIOR	Active cap	LDC core	520 g/156	K5000	IFP	40/44/44/44	136-146- 156 - 166-176
RHLWF04	Delta SKATING JUNIOR	Active cap	LDC core	520 g/153	K5000	IFP	42/44/44/44	133-143- 153 -163
JUNIOR T	OURING							
RHIWC09	XT VENTURE JR Waxless (short sizes)	ABS Cap Tail protector	Wood / Air		EXTRUDED	IFP	51/47/49	98-108-118- 128 - 138-
RHIWC10	XT VENTURE JR Waxless (long sizes)	ABS Cap Tail protector	Wood / Air	500 g/170	EXTRUDED	IFP	51/47/49	148-158-168
RHJWC10	EVO ACTION JR		Wood	440 g/150	K3000	IFP	54/48/52	110-130-150
R-SKIN JU	NIOR							
RHLCP02	R-SKIN RACE JUNIOR	Active cap, Extended edge	Honeycomb	500 g/156	K7000	IFP	40/44/44/44	156 -166-176-186
RHLWF02	DELTA COMP R-SKIN JUNIOR	Activecap, Extended edge	LDC core	530 g/156	K7000	IFP	44//	136-146-156- 166-176
RHIWC02	SPEED SKIN (short sizes)	ABS Cap Tail protector	Wood / Air		K3001	IFP	51/47/49	110-120-130-140
RHIWC03	SPEED SKIN (long sizes)	ABS Cap Tail protector	Wood / Air	500 g/168	K3001	IFP	51/47/49	150-160

BOOTS

Risport Part			HE F	UPPER CUFF	LAST	WEIGHT / PAIR	LINING	SOLE	TH.	SIZES
SIGNATE Adjustable FR REPRIMEND SACE Set	RACE EX	PERT								
CLASSIC Mail Promise Carbon Cuff Racing No. Adjustable FR PREMIUN CLASSIC Mail Flags Mail Fla	RILO060		Full Premium Carbon chassis			980 g/42			95-MEDIUM FIT	
New	RIL0070		Full Premium Carbon chassis	-		665 g/42			95-MEDIUM FIT	
National Patternal carbon heal counter Raction Racing National Pit StATING State Patternal carbon heal counter Carbon crief Racing Rac	RIL0120	X-IUM PREMIUM+ SC	Full Premium Carbon chassis			1020 g/42			95-MEDIUM FIT	
RIGIDID N-IUM W.C. SKATE New carbon reinforced heal Carbon reinforced PUC Rigiding PUC Rigid	RIL0010	X-IUM PREMIUM SK	External carbon heel counter	Carbon cuff		965 g/42			95-MEDIUM FIT	
Recing Cuff Recing Rec	RIL0020	X-IUM PREMIUM CL	External carbon heel counter	Carbon cuff		765 g/42		EXPERT CLASSIC	95-MEDIUM FIT	
Racing	RIL0100	X-IUM W.C. SKATE	New carbon reinforced heel			1100 g/42		EXPERT SKATE	95-MEDIUM FIT	
RILO200 X-IUM W.C. SKATE FW New carbon reinforced heel Curff PVC Radion 100 g/42 Polyester Thermo Adjustable Fit SAFERT SKATE 93-LOW 35-43.5 Adjustable Fit PVC PV	RILO110	X-IUM W.C. CLASSIC		-		794 g/42		EXPERT CLASSIC	95-MEDIUM FIT	
RICO X-IUM W.C. CLASSIC FW Internal 3D plastic reinforcement Filt Filt State Filt Filt State Filt State	RACE EX	PERT FW								
Reace Per-FormANCE February Racing Series Agustable Fit Agustable Fit Wollume Fit Half sizes	RIL0200	X-IUM W.C SKATE FW	New carbon reinforced heel			1100 g/42		EXPERT SKATE		
RIK1310 X-1UM SKATE	RIL0210	X-IUM W.C. CLASSIC FW		-		794 g/42		EXPERT CLASSIC		
RIKI300 X-10 SKATE External 3D plastic reinforcement Dual Core Touch protection Racing Adjustable Fit Expert SKATE External 3D plastic reinforcement Dual Core Racing Riki290 X-10 CLASSIC External 3D plastic reinforcement Dual Core Tech control wrap New PVC 800 g/42 Polyester + Vin Therm active membrane Riki280 X-8 SKATE External 3D plastic reinforcement Dual Core Injection + new Soft Touch protection Racing Riki290 X-8 SKATE External 3D plastic reinforcement Dual Core Injection + new Soft Touch protection Racing Riki290 X-8 SKATE External 3D plastic reinforcement Dual Core Injection + new Soft Touch protection Riki290 X-8 SKATE External 3D plastic reinforcement Dual Core Injection + new PVC Riki290 Riki290 X-8 SCA External 3D plastic reinforcement Dual Core Injection + new PVC Riki290 Riki290 X-8 SCA External 3D plastic reinforcement Dual Core Riki290 Riki290 X-8 SCA External 3D plastic Riki290 X-8 SCA External 3D plastic Riki290 X-8 SCA External 3D plastic Riki290 Riki29	RACE PE	RFORMANCE								
RIKI290 X-10 CLASSIC External 3D plastic reinforcement Dual Core Soft Touch protection PVC+ RIKI290 X-8 SKATE External 3D plastic reinforcement Dual Core PVC+ RIKI290 X-8 SKATE External 3D plastic reinforcement Dual Core PVC+ RIKI290 X-8 SKATE External 3D plastic reinforcement Dual Core PVC+ RIKI290 X-8 SC External 3D plastic reinforcement Dual Core PVC+ RIKI290 X-8 SC External 3D plastic reinforcement Dual Core PVC+ RIKI290 X-8 SC External 3D plastic reinforcement Dual Core PVC+ RIKI290 X-8 SC External 3D plastic reinforcement Dual Core PVC+ RIKI290 X-8 SC External 3D plastic reinforcement Dual Core PVC+ RIKI290 X-8 SC External 3D plastic reinforcement Dual Core PVC+ RIKI290 X-8 SC External RIKI290 X-8 SC External Reinforcement Dual Core PVC+ RIKI290 X-8 SC External Reinforcement PVC- RIKI290 X-8 SC External RIKI290 X-8 SC Extern	RIK1310	X-IUM SKATE				1060 g/42		EXPERT SKATE	95-MEDIUM FIT	37 - 47
RIKI280 X-8 SKATE External 3D plastic reinforcement Dual Core Soft Touch protection PVC+ renfort PVC+ PVC+ PVC+ PVC+ PVC+ PVC+ PVC+ PVC+	RIK1300	X-10 SKATE		Core + new Soft	New PVC	1110 g/42	Therm active	EXPERT SKATE	95-MEDIUM FIT	37 - 47
RIK1270 X-8 SC External 3D plastic reinforcement Dual Core protection PVC+ renfort membrane RIK1270 X-8 SC External 3D plastic reinforcement Dual Core protection PVC+ renfort reinforcement Dual Core protection PVC+ renfort reinforcement Dual Core protection PVC+ renfort reinforcement Dual Core	RIK1290	X-10 CLASSIC		Tech control wrap	New PVC	800 g/42	Therm active	EXPERT CLASSIC	95-MEDIUM FIT	37 - 47
RIKI260 X-8 CLASSIC External 3D plastic reinforcement Dual Core PVC+ protection Profection PVC+ reinfort membrane PVC+ reinfort PVC+ PVC+ PVC+ PVC+ PVC+ PVC+ PVC+ PVC+	RIK1280	X-8 SKATE		Soft Touch	PVC+	1290 g/42	Therm active	SPORT	97-LARGE FIT	36 - 49
RIJW210 X-6 SC External Reinforcement plastic 23D injection High Cuff free support PVC+ renfort 23D injection High Cuff free support PVC+ renfort 23D injection High PVC+ renfort 23D injection PVC+ renfort 23D injection High PVC+ renfort 23D injection High PVC+ renfort 23D injection PVC+ renfort 24D internative membrane 23D injection 23D injection PvC+ renfort 24D internative membrane 25D internative 25D inter	RIK1270	X-8 SC		Soft Touch	PVC+	1250 g/42	Therm active		97-LARGE FIT	36 - 49
RIJW220 X-6 SKATE External Reinforcement plastic Cuff free support PVC+ renfort PVC+ PVC+ renfort PVC+ renfort PVC+ PVC+ renfort PVC+ PVC+ PVC+ PVC+ PVC+ PVC+ PVC+ PVC+	RIK1260	X-8 CLASSIC		-	PVC+	980 g/42	Therm active	SPORT	97-LARGE FIT	36 - 49
RIJW200 X-6 CLASSIC Internal Reinforcement plastic - New PVC renfort - New PVC and justable Fit - New	RIJW210	X-6 SC			PVC+	1180 g/42		SPORT	97-LARGE FIT	35 - 49
RACE PERFORMANCE FOR WOMEN RIK1250 X-10 SKATE. FW External 3D plastic reinforcement Dual Core Soft Touch protection RIK1240 X-8 SKATE. FW External 3D plastic reinforcement Dual Core Soft Touch protection RIK1250 X-8 CLASSIC FW External 3D plastic reinforcement Dual Core Soft Touch protection RIK1240 X-8 CLASSIC FW External 3D plastic reinforcement Dual Core Soft Touch protection RIK1250 X-8 CLASSIC FW External 3D plastic reinforcement Dual Core Soft Touch protection RIK1250 X-8 CLASSIC FW External 3D plastic reinforcement Dual Core Soft Touch protection RIK1250 X-8 CLASSIC FW External 3D plastic reinforcement Dual Core Soft Touch protection Soft	RIJW220	X-6 SKATE			PVC+	1200 g/42		SPORT	97-LARGE FIT	35 - 49
RIK1250 X-10 SKATE. FW External 3D plastic reinforcement Dual Core SKATE. FW External 3D plastic reinforcement Dual Core Soft Touch protection Protection RIK1240 X-8 SKATE. FW External 3D plastic reinforcement Dual Core Soft Touch protection RIK1230 X-8 CLASSIC FW External 3D plastic reinforcement Dual Core reinfor	RIJW200	X-6 CLASSIC		-	PVC+	960 g/42		SPORT	97-LARGE FIT	35 - 49
reinforcement Dual Core Core + new Soft Touch protection RIK1240 X-8 SKATE. FW External 3D plastic reinforcement Dual Core Soft Touch protection RIK1230 X-8 CLASSIC FW External 3D plastic reinforcement Dual Core Protection RIK1240 System = Therm active membrane Polysester + Win Therm active membrane New PVC + renfort Polysester + Win Therm active membrane New PVC + renfort Polysester + Win Therm active Polysester + Wi	RACE PE	RFORMANCE FOR WC	MEN							
reinforcement Dual Core Soft Touch protection + renfort Therm active membrane RIK1230 X-8 CLASSIC FW External 3D plastic reinforcement Dual Core reinforcement Dual Core	RIK1250	X-10 SKATE. FW		Core + new Soft	New PVC	1110 g/42	Therm active	EXPERT SKATE		37 - 44
reinforcement Dual Core + renfort Therm active	RIK1240	X-8 SKATE. FW		Soft Touch		1240 g/42	Therm active	SPORT	97-LARGE FIT	35 - 44
	RIK1230	X-8 CLASSIC FW		-		940 g/42	Therm active	SPORT	97-LARGE FIT	35 - 44

		HEEL	UPPER CUFF	LAST	WEIGHT / PAIR	LINING	SOLE	FII	SIZES
TOURING	G								
RIJW180	X-5 OT	External Reinforcement plastic	3D injection High Cuff free support	Cordura	1280 g/42	Polartec	TOURING	100 COMFORT FIT	35 - 49
RIJW160	XC-5	External Reinforcement plastic	3D injection High Cuff free support	New PVC + renfort	1140 g/42	Polartec	TOURING	100 COMFORT FIT	35 - 49
RIJW150	XC-3	External Reinforcement plastic	3D injection High Cuff support	New PVC + renfort	1100 g/42	Polartec	TOURING	100 COMFORT FIT	35 - 49
RIJW090	XC-2	Lateral reinforcement	-	New PVC + renfort	940 g/42	Polartec	TOURING	100 COMFORT FIT	35 - 49
RIJW080	X-1 ULTRA	Lateral reinforcement	-	New PVC + renfort	940 g/42	Polyester	TOURING	100 COMFORT FIT	35 - 50
RIJW070	X-1	PVC reinforcement	-	-	1000 g/42	Polyester	TOURING	100 COMFORT FIT	35 - 52
RIKW060	X-TOUR ULTRA	PVC reinforcement	-	New PVC + renfort	1000 g/42	Polyester	TOURING	100 COMFORT FIT	35 - 50
RIKW030	X-R	PVC reinforcement	-	-	1000 g/42	Polyester	TOURING	100 COMFORT FIT	35 - 49
TOURING	FOR WOMEN								
RIJW460	X-5 OT FW	External Reinforcement plastic	3D injection High Cuff free support	Cordura	1280 g/42	Polartec	TOURING	100 COMFORT FIT	35 - 44
RIJW450	XC 5 FW	External Reinforcement plastic	3D injection High Cuff free support	New PVC + renfort	1080 g/41	Polartec	TOURING	100 COMFORT FIT	35 - 44
RIJW430	XC 3 FW	External Reinforcement plastic	3D injection High Cuff support	New PVC + renfort	1020 g/41	Polartec	TOURING	100 COMFORT FIT	35 - 44
RIJW440	XC-2 FW	Lateral reinforcement	-	New PVC + renfort	920 g/41	Polartec	TOURING	100 COMFORT FIT	35 - 44
RIJW420	X-1 ULTRA FW	Lateral reinforcement	-	New PVC + renfort	920 g/41	Polyester	TOURING	100 COMFORT FIT	35 - 44
RIJW410	X-1 FW	PVC reinforcement	-	-	980 g/41	Polyester	TOURING	100 COMFORT FIT	35 - 44
ВАСКСО	UNTRY								
RIL3920	XP-12	Internal moulded reinfor- cement	External injected ru- bber reinforcement	Cordura	1580 g/42		EXPLORE	100 COMFORT FIT	36-48
RILW890	BC X-10	External 3D plastic reinforce- ment Dual Core	3D Injection Dual Core + Soft Touch protection	Cordura	1720 g/43	Thinsulate	NNN BC	100 COMFORT FIT	36 - 48
RILW850	BC X-6	External plastic reinforcement	3D Injection High Cuff free support	Cordura	1580 g/43	Thinsulate	NNN BC	100 COMFORT FIT	36 - 48
RILW830	BC X-5	External plastic reinforcement	3D Injection High Cuff free support	-	1380 g/43	Thinsulate	NNN BC	100 COMFORT FIT	36 - 48
RILW810	BC X-2	PVC reinforcement		-	1320 g/43	Polyester	NNN BC	100 COMFORT FIT	36 - 48
ВАСКСО	UNTRY FOR WOMEN								
RILW840	BC 6 FW	External plastic reinforcement	3D Injection High Cuff free support	Cordura	1570 g/43	Thinsulate	NNN BC	100 COMFORT FIT	35 - 44
RILW820	BC 5 FW	External plastic reinforcement		-	1380 g/43	Thinsulate	NNN BC	100 COMFORT FIT	35 - 44
RACE JU	NIOR								
RIL5660	X-IUM Jr SC	External 3D plastic reinforce- ment Dual Core	3D Injection Dual Core + new Soft Touch protection	New PVC	1200 g/42	Polyester	SPORT	97 LARGE FIT	33 - 42
RHW650	COMP J	External plastic reinforce- ment	injection High Cuff free support	New PVC	800 g/42	Polyester	SPORT	100 COMFORT FIT	30 - 42
RIL5640	X-IUM J CLASSIC	External 3D plastic reinforcement	-	New PVC	1170 g/41	Polyester	T4 mono	97 LARGE FIT	33 - 42
TOURING	JUNIOR								
RIHW600	X-1 JR	PVC reinforcement	-	-	660 g/33	Polyester	T4 JR mono	JR COMFORT FIT	26 - 41
ACCESSO	ORIES								
RKLW100	OVERBOOT	-		Neopren			-		S - M - L - XL - XXL
RKLW601	WALKING BOOT	-		Neopren			-		38.5 - 46.5

BINDINGS

REFERENCE	MODEL	FLEXOR GRADE	BINDING	MOUNTING	POSITIONNING LOCK	POSITIONING STEPS	WEIGHT/PAIR	BOOT SIZES	PLATFORM	SAFE LOCK	TURN LOCK	TOOL FREE	FLOW FLEX	LOW PROFILE	STABILIZER	TORSION PROOF BODY
RACE																
RJL1000	PREMIUM+ SKATE	11.0	manual	IFP	double lock slider	7	200 g	35-52	57 mm	x		х	х	х	х	х
RJJ1000	RACE PRO SKATE	11.0	manual	IFP	double lock slider	7	220 g	35-52	57 mm		x	x	x	x	х	х
RJJ1005	RACE SKATE IFP - RED	11.0	step-in	IFP	double lock slider	7	250 g	35 - 52	59 mm		x	x	x	x		x
RJJ1002	RACE SKATE IFP - BLACK	11.0	step-in	IFP	double lock slider	7	250 g	35 - 52	59 mm		х	x	x	х		х
RJL1001	PREMIUM+ CLASSIC	7.0	manual	IFP	double lock slider	7	200 g	35-52	57 mm	x		х	х	х		х
RJJ1001	RACE PRO CLASSIC	7.0	manual	IFP	double lock slider	7	220 g	35-52	57 mm		x	x	x	x		х
RJJ1003	RACE CLASSIC	7.0	step-in	IFP	double lock slider	7	250 g	35-52	59 mm		х	x	x	x		x
RJL1007	MOVE SWITCH CL	7.0	manual	IFP	Move switch	7	256 g	35-52	55 mm							
RJL1006	MOVE RACE CL	7.0	manual	IFP	Move race	7	262 g	35-52	55 mm							
XT																
RJJ1004	CONTROL STEP-IN - BLACK	7.0	step-in	IFP	double lock slider	7	242 g	35-52	59 mm		х	x	х	x		х
RJG1006	TOUR STEP-IN	6.0	step-in	IFP	clip lock	7	236 g	35-52	59 mm		x	x	x	x		x
ВАСКСО	UNTRY															
RJL1004	XPLORE	-	step-in			N/A	340 g	35-52								
RJD1015	BC MANUAL	40	manual	Screw	N/A	N/A	465	35-52	57,9 mm							
RJD1014	BC AUTO	40	step-in	Screw	N/A	N/A	455	35-52	57,9 mm							
RJD1016	BC MAGNUM	40	step-in	Screw	N/A	N/A	518	35-52	68 mm							
JUNIOR																
RJL1002	RACE JR SKATE	11.0	manual	IFP	clip lock	7	222 g	33-40	57 mm		x	x	x	x		x
RJL1003	RACE JR CLASSIC	7.0	manual	IFP	clip lock	7	222 g	33-40	57 mm		х	x	x	x		х
RJG1009	TOUR STEP-IN JR	5.0	step-in	IFP	clip lock	7	220 g	25-40	45 mm		х	х	х	x		х
ROLLER	SKIS															
RJG1012	SCREW MOUNT PLATE				-			25-49								
RJG1015	SCREW MOUNT PLATE JR				-			25-40								
RJG2000	ROLLER SKI SKATE	11.0	manual	Screw	-		220 g	35-52	57 mm		x			х		x
RJG2001	ROLLER SKI CLASSIC	7.0	manual	Screw	-		220 g	35-52	57 mm		x			х		х

POLES

REFERENCE	MODEL	SHAFT	SHAFT WEIGHT (GR/METER)	SHAFT STIFFNESS VALUE	SHAFT DIAMETER	STRAP	GRIP	BASKET	TIP	SIZES
RACE EX	KPERT									
RDL9500	WCS PREMIUM (Free size)	100% PREMIUM UHMC (Ultra High Modulus Carbon)	60 g/m	62	Upper: 16 mn Tip: 9 mn	New ERGONOMIC RACE	RACE NATURAL CORK (Red Blaze PP + Black R print)	XC Tips + box	Carbide Tip	Free size (150/160/170/180)
RDL9510	WCS (Free customer sizing)	100% UHMC (Ultra High Modulus Carbon)	55 g/m	51	Upper: 16 mn Tip: 9 mn	New ERGONOMIC RACE	RUBBER NATURAL CORK	XC Tips + box	Carbide Tip	Free size (150/160/170/180)
RDL9520	FORCE 10	100% CARBON	80 g/m	53	Upper: 16 mn Tip: 9 mn	New ERGONOMIC RACE	RUBBER NATURAL CORK	XC Tips - size S	Carbide Tip	135/180 up 2,5 cm
RDL9530	FORCE 10 (Free customer sizing)	100% CARBON	80 g/m	53	Upper: 16 mn Tip: 9 mn	New ERGONOMIC RACE	RUBBER NATURAL CORK	XC Tips - size S	Carbide Tip	Free size (150/160/170/180)
RDL9540	FORCE 9	85% CARBON	80 g/m	54	Upper: 16 mn Tip: 9 mn	New ERGONOMIC RACE	RUBBER NATURAL CORK	XC Tips - size L	Carbide Tip	135/175 up 5 cm
RACE PE	ERFORMANCE									
RDJ9560	Force 7	70% CARBON	88 g/m	51	Upper: 16 mn Tip: 9 mn	New ERGONOMIC RACE	RUBBER NATURAL CORK (Black PP + Red TPR + Black Top)	RACE M	Carbide Tip	135/175 up 5 cm
RDI9620	Force 5	50% CARBON	88 g/m	44	Upper: 16 mn Tip: 9 mn	ERGONOMIC RACE	RUBBER NATURAL CORK (Black PP + white TPR+ Black top)	RACE L (Black)	Carbide Tip	135/175 up 5 cm
RDI9580	Force 3	30% CARBON	94 g/m	35	Upper: 16 mn Tip: 9 mn	ERGONOMIC RACE	RUBBER NATURAL CORK (Black PP + white TPR+ Black top)	RACE L (Black)	Carbide Tip	135/175 up 5 cm
RDI9590	FORCE	30% CARBON	94 g/m	35	Upper: 16 mn Tip: 9 mn	ERGONOMIC STRAP	PLASTIC NATURAL CORK BLACK PP & BLACK TOP)	RACE L (Black)	Carbide Tip	135/165 up 5 cm
JUNIOR										
RDJ9500	FORCE Junior	100% FIBERGLASS	105 g/m	23	Upper: 16 mn Tip: 11 mn	PADDED LOOP	BI-INJECTION RUBBER (Red Blaze PP & TOP + Black TPR)	FIT TOUR (Black)	Steel Tip	80/130 up 5 cm
RDI9500	FT-501	Alu 5086	115 g/m	27	Upper: 16 mn Tip: 11 mn	STANDARD	PLASTIC BASIC (Black PP & TOP)	FIT TOUR (Black)	Steel Tip	80/130 up 5 cm
TOURIN	G									
RDI9520	FT-600 Cork	Alu 5086	115 g/m	27	Upper: 16 mn Tip: 11 mn	ERGONOMIC STRAP	PLASTIC NATURAL CORK (Black PP & TOP)	TOURING XL (Black)	Steel Tip	130/165 up 5 cm
RDI9530	FT-600	Alu 5086	115 g/m	27	Upper: 16 mn Tip: 11 mn	PADDED LOOP	BI-INJECTION RUBBER (Black PP + Black TPR + Black TOP)	TOURING XL (Black)	Steel Tip	130/165 up 5 cm
RDI9540	FT-500	Alu 5086	115 g/m	27	Upper: 16 mn Tip: 11 mn	STANDARD	PLASTIC (Black PP & TOP)	TOURING XL (Black)	Steel Tip	130/165 up 5 cm
ВАСКСО	DUNTRY									
RDI9550	Adjustable BC 100	Alu 7075 (lower shaft) Alu 6061 (upper shaft)	115 g/m	10	16 mn - 14 mn telescopic	PADDED LOOP	BI INJECTION RUBBER (BLACK PP & TOP - BLACK TPR)	SB -85 BLACK	Steel Tip	Unique size - adjustable
RENTAL										
RDI9560	XC-RENTAL SR	Alu 7075			Upper: 16 mn Tip: 11 mn	STANDARD	PLASTIC (Black PP & TOP)	TOURING XL (Black)	Steel Tip	120-160 up 5cm
RDI9570	XC-RENTAL JR	Alu 5086	115 g/m	27	Upper: 16 mn Tip: 11 mn	STANDARD	PLASTIC (Black PP & TOP)	TOURING XL (Black)	Steel Tip	85-115 up 5cm



SKIS ROSSIGNOL S.A.S.
Société par Actions Simplifiée
Registered Capital 71.746.248 €
HQ: 98 rue Louis BARRAN - 38430 ST JEAN DE MOIRANS (France)
Company registration: 056 502 958 RCS Grenoble
Rossignol reserves the right to modify the models shown in this document without prior notice.
Photos ©: Louis Garnier - Vegardphoto - Vanessa Andrieux - Ophira - Dom Daher - Quentin IGLESIS